Effect of Simulated Plow-sole on Water Uptake and Yield

of Dryland Wheat¹

S. S. Prihar, Piara Singh, and P. R. Gajri²

ABSTRACT

Yield of dryland crops grown on stored water is determined by water use from the profile which, in turn, is related to the extent of root proliferation in different layers. Plow-soles of high strength may retard root growth and adversely affect crop production. We determined the effect of initial profile water storage and soil compaction below the seed on the growth and the yield of dryland wheat, (*Triticum aestivum* L.) in field experiments during 1970-71 and 1971-72. Compaction reduced water use from deeper layers and decreased grain yield during both years. Evidently, it retarded root growth through increased soil strength. Compared with lower initial water storage, higher initial water storage in the profile resulted in more vigorous plants, deeper rooting, greater water use from lower soil layers and higher yields.

The results suggest that for greatest yields, compact layers below the seed must be loosened by tillage to permit deeper rooting. Also, in the absence of early season rain, a small supplementary irrigation to the young crop may stimulate deeper rooting and increase water use from lower layers.

Additional index words: Soil compaction, Rooting pattern, Moisture use, Seeding-time soil water, Dryland wheat production.

WHERE precipitation during the growing season is low and supplemental irrigation is not available, crop yields are mainly determined by the

utilization of water stored in the soil. The amount of stored water that becomes available to the crop is directly proportional to depth of rooting and extent of root proliferation in different soil layers. Factors that reduce root growth would reduce yields in dryland crops by reducing soil-water utilization. Increased soil strength is known to retard root growth (Gill and Miller, 1956; Taylor, Roberson, and Parker, 1967) and to reduce root elongation rates. When the soil strength exceeds a certain threshold value (Zimmerman and Kardos, 1961; Barley, Farrell, and Greacen, 1965; Barley and Greacen, 1967; Taylor and Bruce, 1968), root penetration is retarded. Soil strength is a function of bulk density and soil moisture tension (Taylor and Gardner, 1963). At high soil moisture tension, which usually occurs in the surface layers of unirrigated soils, the soil strength may be considerably increased by a small increase in bulk density. The root growth thus may, be hampered even by mild plow-soles under unirrigated conditions. Much of the research on soil compaction under dryland conditions in the past has been conducted with crop plants which have tap roots. Consequently, there is a great need for more information on crops, such as wheat, (Triticum aestivum L.) which have fibrous root systems.

This report describes the results of a 2-year study on the effect of simulated plow-soles and initial profile water storage on the water use and yield of dryland wheat.

¹Contribution from Department of Soils, Punjab Agricultural University, Ludhiana, India. Received Mar. 21, 1974.

² Professor of Soil Physics, PAU, Ludhiana, Research Associate, ICRISAT Hyderabad, and Soil Science (Extension) Specialist, PAU, Ludhiana, respectively.

Table 1. Physical characteristics of the soil from experimental site.

Soil				Textural	Bulk	Moisture	retention
depth	Sand	Silt	Clay	class	density	1/3 bar	15 bar
cm		- % -			g cm-3	cm ³	cm-3
0-15	79	7	14	Sandy loam	1, 46	0, 140	0.053
15-55	62	16	22	Loam	1, 31	0,201	0.091
55-105	51	15	24	Clay loam	1, 29	0.210	0.094
105-145	65	14	21	Loam	1. 27	0, 183	0.078
145-180	81	7	12	Sandy loam	1, 32	0, 109	0,045

EXPERIMENTAL PROCEDURE

Field experiments were conducted on sandy loam soil during 1970-71 and 1971-72. Physical characteristics of the soil profile are given in Table 1. These soils have been developed from alluvium of pleistocene to recent times under ustic moisture regime. Loamy sand to sandy loam at the surface and loam in the subsurface, they belong to the family : fine loamy, hyperthermic, mixed, calcareous, typic ustochrept (Sehgal and Cys, 1970).

Treatments included (i) no compaction (C_0) and (ii) simulated plow-sole created by compaction (C_1) at low (W_1) and high (W_2) initial profile water storage obtained by varying the amount of presowing application. Soil water content in different layers under low and high water storage is shown in Table 2. To create plow-sole, the entire surface was compacted at soil water contents shown in Table 2 with the wheels of a 1,700 kg tractor which exerted a pressure of 0.65 kg cm⁻². Fresh compaction was done both years. Immediately after compaction wheat was sown in furrows made by a single-row, bullock-drawn indigenous wooden plow having a metallic tip. This operation loosened the approx. upper 8 cm layer and left a slightly dense layer below. After the soil was settled by rain during the growing season soil clods were obtained from 0 to 7.5, 7.5 to 15 and 15 to 22.5 cm layers and their bulk density was determined by the saturation method of Prihar and Hundal (1971). Distribution of bulk density in different treatments is shown in Table 3.

Semidwarf wheat, 'Kalyan 227,' was planted in 30 cm wide rows in 10×3 m plots in five replicates on Nov. 30, 1970 and in 22.5-cm rows in 10×3 m plots in six replicates on Nov. 24, 1971. Calcium ammonium nitrate and superphosphate to supply 45 kg N + 45 kg P₂O₅ and 50 kg N + 30 kg P₃O₅/ha were drilled below the seed during 1970-71 and 1971-72, respectively. Crop was harvested in the first week of May during both years. In addition to measuring grain and straw, plant height, grains per spike, and 1,000 grain weight were recorded.

Cumulative rainfall and evaporation from U.S. Weather Bureau Class A Pan for the two growing seasons are shown in Fig. 1. Soil moisture content was determined periodically in 0 to 15, 15 to 30, 30 to 60, 60 to 90, 90 to 120, i20 to 150 and 150 to 180-cm layers in three replications except at harvest, when the sampling could be done in two replications only.

RESULTS

Growth and Yield

Effect of Initial Water Storage. Table 4 shows that during 1970-71 season grain yield was significantly higher (P = 0.05) by 265 kg (L.S.D. = 138 kg) in the high water storage (W_2) than in the low water storage treatment (W_1) groups. In the following year, however, a difference of 200 kg/ha in grain yield between W_2 and W_1 was not significant (P = 0.05). Average straw yield with W_2 was 41% higher than that with W_1 in 1970-71. Plants in high water storage plots were significantly taller by 4.3 cm than those in lower moisture storage in 1970-71. Number of grains per ear was also significantly greater in W_2 than in W_1 in 1970-71.

In 1971-72, the difference in plant height, straw yield, number of grains per spike, and 1,000 grain

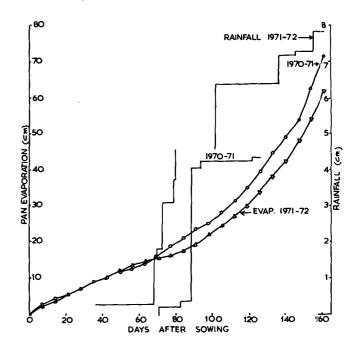


Fig. 1. Cumulative pan evaporation and rainfall during growth seasons.

weight, due to initial soil water storage were not statistically significant. Initial profile water storage \times compaction interaction in respect of grain yield and plant height during both years was not significant.

Effect of Compaction. In both years, compaction significantly reduced grain yield, straw yield, and plant height. Decrease in grain yield with compaction averaged 334 kg/ha or 29% during 1970-71 and 218 kg/ha or 7% during 1971-72. Averaged over other factors, the mean straw yield with compaction was 19% and 15% less than no compaction during 1970-71 and 1971-72, respectively. The difference in plant height was greater in the first than in the second year. Mean decrease in height with compaction was 5.1 cm in the first and 2.4 cm in the second year. The differences in number of grains per spike and 1,000-grain weight due to compaction were not significant.

WATER USE

Effect of Initial Water Storage. Mean water use by the crop was 4.7 and 3.5 cm greater in W_2 than in W_1 during 1970-71 and 1971-72, respectively. During 1970-71, water use with W_2 as compared to W_1 was 5.4 and 4.0 cm higher in no compaction (C_0) and compaction (C_1), respectively. Similarly, during 1971-72, the water use in W_2 compared with W_1 was 3.6 and 3.3 cm more in C_0 and C_1 , respectively. Also cumulative water use in W_2 remained higher than that in W_1 throughout the growing season of the crop in both the years (Fig. 2 and 3). Note that higher initial moisture storage resulted in greater moisture depletion from lower layers of the soil (Fig. 4). Furthermore, the crop depleted profile moisture to below 15 bar tension (Fig. 4 and 5).

Table 2. Sowing time water	content distribution in the	different soil layers under low	and high water storage during 1970-71 and
1971-72.			

	Water content (oven-dry basis) in layers, cm					Available water storage in 180 cm			
Season	storage	0-15	15-30	30-60	60-90	90-120	120-150	150-180	profile
					%				cm
1970-71	Low	7.8	9, 3	11, 2	12. 9	12.8	11.0	9, 3	12. 2
1971-72	High Low	8.6 7.8	10.6 9.0	12,7 11,0	14, 6 13, 4	14, 5 14, 3	12,9 13,3	11.5 12.2	16.3 14.3
	Hlgh	9.4	11.7	14. 2	15.3	15.0	13.7	10.9	17.3

Table 3. Vertical distribution of bulk density in different treatments.

Treat- ments*		70-71 season,	cm	1971-72 season, cm			
	0-7.5	7, 5-15, 0	15 0-22.5	0-7.5	7.5-15.0	15, 0-22, 5	
			g cm	-3			
w ₁ c ₀	†			1.52	1, 56	1, 51	
w ₁ c ₁				1.53	1.59	1, 53	
W_2C_0	1, 43	1, 56	1.47	1.57	1,61	1, 51	
W_2C_1	1.55	1.64	1, 45	1.64	1,71	1. 51	

 $^{\bullet}$ C₀ = No compaction; C $_1$ = Compaction with tractor wheels; W $_1$ = Low water storage; W $_2$ = High water storage.

 Table 4. Growth and yield components on plots with different water storage and compaction during 2 years.

		970-71 seas	n	1	971-72 seaso	ם
Water storage	No compact.	Compact.	Mean	No compact.	Compact.	Mean
		Plant heig	ht at harvest	cm		
Low	66.6	61.6	64.1	79.8	77.0	78,4
Hlgh	71,0	65.8	68.4	82, 6	81, 2	81. 9
Mean	68.8	63.7	66.2	81.2	79.1	80, 2
		L. :	S.D. (0,05)			
Compact,	1, 15			2. 21		
Molst, stor.	3.45			NS		
		Grain	yleld, kg/ha	L		
Low	995	705	850	2949	2768	2858
High	1304	926	1115	3186	2931	3058
Mean	1149	815	982	3067	2849	2958
		L, S	.D. (0.05)			
Compact.	163			150		
Molst. stor.	138			NS		
		Straw	yleld, kg/ha	L		
Low	1530	1172	1351	3453	3070	3261
Higb	2069	1747	1908	4125	3358	3741
Mean	1799	1459	1629	3789	3214	3501
		L. S	5.D. (0.05)			
Compact.	32			342		
Molst, stor.	289			NS		
		No. of g	ralns per spi	ke		
Low	33	35	34	56	58	57
High	40	39	39.5	56	57	56.5
Mean	36.5	37	36,7	56	57.5	56.7
		L, S	D. (0.05)			
Compact.	NS			NS		
Molst, stor.	5, 19			NS		
		1,000 g	rain weight,	R		
Low	26, 17	26,12	26, 14	31. 25	31.71	31, 48
High	28.35	28, 15	28, 25	30,76	31,66	31, 21
Mean	27.26	27, 13	27, 19	31,00	31.68	31, 34
	-	L. 8	S.D. (0,05)			-
Compact.	NS			NS		
Moist, stor,	NS			NS		

Table	5.	Effect	of	compaction	and	water	storage	on	water
use	duri	ing 2 ye	ars	•					

	197	1970-71 season				1971-72 season			
Water storage			Compact. Mean		No compact.	No compact. Compact.			
				cm			_		
Low	15.9	14.9	15.4		24.7	22, 8	23, 7		
High	21.3	18, 9	20, 1		28.3	26, 1	27.2		
Mean	18,6	16.9	17.7		26.5	24.4	25, 4		

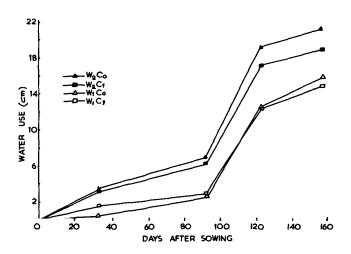


Fig. 2. Cumulative moisture use by the crop under different treatments during 1970-71. Each point is a mean of nine observations.

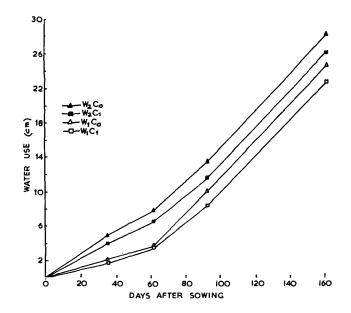


Fig. 3. Cumulative moisture use by the crop under different treatments during 1971-72. Each point is a mean of six observations.

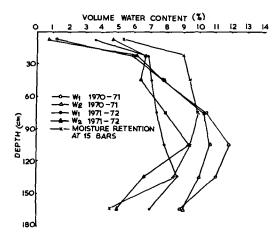


Fig. 4. Effect of initial water storage in the soil profile on moisture profile at harvest. Each point is a mean of 12 and 8 observations in the year 1970-71 and 1971-72, respectively.

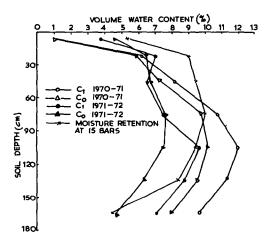


Fig. 5. Effect of compaction on water content in soil profile at harvest. Each point is a mean of 12 observations in the year 1970-71. C₀ and C₁ is mean of eight and four observations, respectively, in the year 1971-72.

Effect of Compaction. Compaction generally reduced water use by the crop. Under W_1 , the water use in 1970-71 and 1971-72, respectively was 1.0 and 1.9 cm lower with compaction than without compaction. Similarly, under W_2 , the water use was reduced by 2.4 and 2.2 cm during 1970-71 and 1971-72, respectively. Average decrease in water use with C_1 was 1.7 cm in 1970-71 and 2.1 cm in 1971-72. Cumulative water use in W_1 was also higher in C_0 than in C_1 throughout the growing season in both the years (Fig. 2 and 3).

DISCUSSION AND CONCLUSIONS

A significant reduction in grain yield with compaction during both the years is accompanied by reduced water use (Table 5). During both years, the adverse effect of compaction on yield as well as water use was more pronounced under W_2 than W_1 . This is apparently related to higher bulk density in the top 15 cm caused by compaction in W_2 compared with

 W_1 . It is seen from Table 3 that during 1971-72, bulk density in 7.5 to 15 cm layer in the compaction treatment was 1.71 and 1.59 cm⁻³ in W_2 and \bar{W}_1 , respectively. The pattern of water uptake (Fig. 5) revealed that during both the years compaction reduced water use from the layers below 75 cm. Water uptake from the upper 75 cm layer was affected negligibly by compaction. In the absence of frequent wetting by irrigation or rain, the water uptake pattern is a good index of root distribution pattern. Obviously, therefore, compaction decreased ramification of roots in the deeper layers. Reduced root growth with compaction may be attributed to increased soil strength, reduced aeration, or changes in soil-water relations and heat flux (Rosenberg, 1964). Effect of the latter two factors is usually small. In the relatively dry moisture regime obtained in these experiments, aeration is unlikely to limit root growth. Evidently, therefore, compaction retarded the root growth through increased soil strength.

Higher water use (Table 5) and uptake from lower layers in W_2 than in W_1 during both the years (Fig. 4) indicated that higher initial water content stimulated deeper root penetration. It appears that higher soil water content in W_2 kept the soil strength lower (Taylor and Gardner, 1963) and permitted greater root elongation (Taylor et al., 1967) in the early stages. A more extensive root system in the young plant resulted in greater uptake of nutrients and water which, in turn, increased plant vigor.

Higher moisture use and greater extraction from layers below 30 cm during 1971-72 than during 1970-71 is apparently related to the differences in rainfall pattern during the 2 years. During 1970-71, only 3 mm of rain was received up to 89 days after planting. This caused drying of surface layers and retarded the crop growth. After a rainstorm of 36 mm on February 27 the crop resumed growth and the rate of moisture use experienced a steep rise (Fig. 2). Unlike 1970-71, rainfall during 1971-72 started earlier in the season and by 80 days of planting 46 mm of rain fell. Thus, the early growth of crop was not affected adversely.

February water use was manyfold greater in 1971-72 than in 1970-71. Total rainfall during 1971-72 was 78 mm against 43 mm during 1970-71. Better crop growth, resulting from better distribution of rainfall, caused deeper rooting and greater proliferation in the lower depth. These results suggest that in the absence of early season rain, a small supplementary irrigation may stimulate extraction of moisture from deeper layers of the profile during later parts of the growth period. Ritchie, Burnett, and Henderson (1972) also indicated that plants subjected to early stress do not have an opportunity to develop a root system with adequate density to extract water from lower soil depths.

LITERATURE CITED

- Barley, K. P., D. A. Farrell, and E. L. Greacen. 1965. The influence of soil strength on the penetration of a loam by plant roots. Aust. J. Soil Res. 3 : 69-79.
- -----, and E.L. Greacen. 1967. Mechanical resistance as a soil factor influencing the growth of roots and under ground shoots. Adv. Agron. 19 : 1-43.

GORBET & RHOADS: PEANUT CULTIVAR RESPONSE

- Gill, W.R., and R.D. Miller. 1956. A method for the study of the influence of mechanical impedance and aeration on the growth of seedling roots. Soil Sci. Am. Proc. 20 : 154-157.
- Prihar, S.S., and S.S. Hundal. 1971. Determination of bulk density of soil clod by saturation. Geoderma 5 : 283-286.
- Ritchie, J.T., E. Burnett, and R.C. Henderson 1972. Dryland evaporative flux in sub-humid climate III. Soil Water influence. Agron. J. 64. : 168-173.
- Rosenberg, N.J. 1964. Response of plants to the physical effects of soil compaction. Adv. Agron. 16 : 181-196.
- Sehgal, J.L., and C. Cys. 1970. The soils of Punjab, India. III. Classification and geographic distribution. Pedologie (Ghent) 20 : 357-380.

- Taylor, H.M., and R.R. Bruce. 1968. Effect of soil strength on root growth and crop yield in Southern United States. Int. Congr. Soil Sci. Trans. 9th I : 803-811.
- ----, and H.R. Gardner. 1963. Penetration of cotton seedling tap roots as influenced by bulk density, moisture content and strength of soil. Soil Sci. 96 : 153-156.
- -----. G.M. Roberson, and J.J. Parker, Jr. 1967. Cotton seedling tap root elongation as affected by soil strength changes induced by slurring and water extraction. Soil Sci. Soc. Am. Proc. 31 : 700-703.
- Zimmerman, R.P., and L.T. Kardos. 1961. Effect of bulk density on root growth. Soil Sci. 91 : 280-288.