REVIEW ARTICLE



Gene editing tool kit in millets: present status and future directions

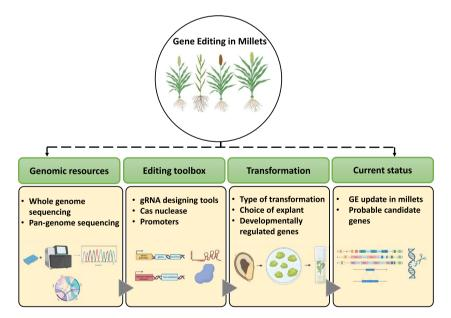
Vidhi Sapara^{1,2} · Mitesh Khisti¹ · Kalenahalli Yogendra¹ · Palakolanu Sudhakar Reddy¹

Received: 17 January 2024 / Accepted: 12 March 2024 © The Author(s) under exclusive licence to Archana Sharma Foundation of Calcutta 2024

Abstracts

Millets, the sixth most-grown group of crops in the drylands, support the livelihood of many small-holder farmers in the region. Being one of the most nutritious groups of crops, their production has been increasing since the last decade to meet the demands of the world's ever-increasing population. Since its discovery, CRISPR/Cas-mediated gene editing technology has revolutionized trait improvement in numerous crops by enabling targeted insertions and deletions at specific gene sequences. With advancements like base editing and prime editing, which offer precise modifications at the nucleotide level, this technology holds great promise for enhancing millets by targeting genes responsible for key traits. The updated sequence information in the public domain makes it possible to modify certain genic regions using the CRISPR/Cas-mediated gene editing technology to develop millet crops with improved agronomical properties. The review explores each component of the editing toolbox in millets, including the gRNA designing tools, types of Cas nucleases, and promoters to be considered for enhanced and efficient gene editing in millets. We have discussed fundamental information available to successfully employ CRISPR/Cas-mediated gene editing in millets, such as the availability of genomic information and plant transformation methods. Finally, we have highlighted the limitations of employing this novel technology in millet crops by providing future directions and immediate candidate genes that could be targeted to improve various traits in millet crops.

Graphical abstract



Keywords Gene editing · CRISPR/Cas · Crop improvement · Millets · Plant transformation

Vidhi Sapara and Mitesh Khisti have equally contributed.

Corresponding Editor: Kutubuddin Ali Molla, Reviewers: Mehanathan Muthamilarasan, Antony Ceasar.

Extended author information available on the last page of the article

Introduction

Millets are an important food crop belonging to the family 'Poaceae' grown in the Semi-Arid regions of Asia and Africa. Millets have become an important food and feed crop for people living in dryland regions because of their ability to grow in semi-arid conditions with scarce rainfall, low soil nutrient content, and drought. The commonly cultivated millets include finger millet (Eleusine coracana (L.), pearl millet (Pennisetum glaucum (L.)), foxtail millet (Setaria ital*ica* (L.)), kodo millet (*Paspalum scrobiculatum* (L.)), proso millet (Panicum miliaceum (L.)), Indian barnyard millet (Echinochloa frumentacea (L.)), Japanese barnyard millet (Echinochloa utilis (L.) and little millet (Panicum sumatrense (L.). Millets are typically small-seeded grains with high nutritional value and are classified into major and minor categories. Major millets include proso millet, finger millet, foxtail millet and sorghum, while minor millets include little millet, barnyard millet, kodo, and teff [122].

Millets ranked as the sixth most-produced cereal crop globally, with a production of 30.86 million tonnes worldwide in 2022; Asia is on the top with an annual production of 15.582 million tonnes, followed by Africa with a yearly production of 14.6 million tonnes. As of the year 2022, millets were cultivated over a 29.85 M ha area across the globe, with India contributing to approximately 28.4% (8.48 M ha) of the total area harvested, followed by Niger and Sudan contributing 22.7% and 8.37%, respectively (http://www.fao. org/faostat). Often called "poor man's crops," millets sustain approximately one-third of the world's population. Their versatility and resilience make them crucial in addressing food security and nutritional needs, particularly in regions facing resource constraints and challenging agricultural conditions [132].

Millets have very high nutritional quality as they are a high source of carbohydrates, proteins, fats, fibers, and minerals. Foxtail, proso, and barnyard millet are rich in proteins, comprising more than 10% of the total grain weight. Additionally, foxtail and little millet have high fat content, with fats accounting for over 4% of the total grain weight. Barnyard millet, little millet, foxtail millet, and fonio are recognized for their high crude fiber content, ranging from 6.7 to 13.6%. Little millet and barnyard millet stand out for their high iron content, containing 9.3 mg and 18.6 mg per 100 g of grain [18, 146]. Millets are gluten-free, making them suitable for consuming people with celiac diseases [5]. It has been established that millets have a lower glycemic index (GI) than wheat and rice, making them an important candidate for exploitation against type II diabetes [143]. Some of the other health benefits of millet include improvement in the health of the muscular system, a reduction in cholesterol, preventing heart disease, and increasing energy [58].

Despite having a huge global impact and the potential to cause a significant economic impact on developing countries, millets are referred to as 'orphan crops' [161]. Various conventional breeding approaches have been applied in millets for trait improvements [172]. However, these methods are labour-intensive, time-consuming, and intricate. Hence, there is a need for more efficient and time-conserving breeding techniques [30]. Recently, much emphasis has been placed on sequence-specific nucleases to utilize them as New Breeding Techniques (NBT) tools for crop improvement [173]. Out of these tools, the Clustered Regularly Interspaced Short Palindromic Repeats (CRISPR) system coupled with Cas nuclease has gained much attention for agronomical improvements of plants because of its precision [217]. The CRISPR/ Cas-mediated gene editing technology incorporates targeted insertions and deletions at specific regions. The CRISPR/Cas-mediated gene editing technologies comprise the endonuclease protein, whose DNA target selection and cutting activity is controlled by short guide RNA [73]. Advances in this technology have allowed researchers to create Knock-out and knock-in lines using a prime editing tool and knock-down lines using a catalytically dead Cas9 (dCas9), bringing about transcriptional interference [75, 117]. Another advancement of this technology is base editing, which facilitates precise transitions of bases at target sequences [117]. Recent studies proved that CRISPR/Cas-mediated gene editing technology could modify targeted genomic regions in most crops to implant new traits for crop improvement [196].

The CRISPR/Cas-mediated gene editing technology is still in its infancy when millet crop improvement is considered. Using CRISPR/Cas-mediated gene editing technology for precise gene editing in millets, renowned for their climate resilience and high nutritional value, holds promise in identifying and validating various traits and underlying biological mechanisms associated with climate resilience and nutrition. Furthermore, leveraging the knowledge gained from employing CRISPR/Cas-mediated gene editing in other crops can significantly enhance millet crop traits, ultimately improving their resilience to climate variations. Therefore, developing a highly efficient editing toolbox for millets becomes imperative. To our knowledge, no reports explore each component of the CRISPR/Cas-mediated gene editing toolbox or the recent advances in millet gene editing in the context of millet trait improvement. This review explores the CRISPR/ Cas toolbox necessary to employ gene editing in millets in the prospects of agronomical improvement. Further, the components of the CRISPR/Cas toolbox have been discussed comprehensively, highlighting recent advances and future directions.

Whole genome sequencing (WGS): pre-requisite for gene editing in millets

Whole genome sequences of plants serve as tools to gather information about coding and non-coding sequences of genes and correlate them to the phenotype for crop improvement. Thus, whole-genome sequences of crops are essential for understanding a plant's genetic makeup. They also help to understand the traits of a particular crop and its possible application in agriculture.

Due to the emergence of next-generation sequencing technologies, the cost of WGS of an organism has been reduced considerably. Foxtail millet is the first millet to be sequenced in the millet family and is considered a model plant because of its smaller genome and C₄ photosynthetic chemistry [134]. The genome assembly covered about 80% of the genome (400 Mb) and contained ~ 35,000 genes [13]. Following this, genomes of other millets were also sequenced, which included millets like Barnyard millet [54], Proso millet [153, 219] and Teff [21]. The genome assembly of finger millet cult. PR202 and ML-365 are still in their scaffold stage [59, 63]. The genome of pearl millet is considerably bigger, consisting of 1.79 GB of the draft genome with 38.579 genes, followed by the finger millet genome (~ 1.2 Gb), which consists of ~85,243 genes [63, 169]. In spite of the availability of advanced tools, the genome sequences of millets require reannotation, referencing, and resequencing to fill out the gaps. Additionally, utilizing these advanced tools to sequence genomic information of many minor millets is also required to gain insights into many novel traits. The platinum-grade de novo genome assembly has recently been released for pearl millet, which can help further improve the genomic resources [141]. The recently developed database 'milletdb' (http://milletdb.novogene. com/home) [158] is the most comprehensive database, including multi-omics data on most millet species. Apart from nuclear genomes, complete chloroplast genomes of some of the millets are also available in the public domain, including foxtail millet [182], proso millet [22, 120], little millet [148], and barnyard millet [135, 149, 195].

Sorghum is a widely sequenced crop among all considered crops, with five versions of sequenced genomes available in the public domain. Various genotypes of sorghum have been sequenced, including genotypes like BTx623 [131], BTx642 (https://phytozome-next.jgi.doe.gov/ info/SbicolorBTx642_v1_1), Rio [39], RTx430 (https:// phytozome-next.jgi.doe.gov/info/SbicolorRTx430_ v2_1), SC187 (http://phytozome-next.jgi.doe.gov/info/ SbicolorSC187_v1_1) and Wray (https://phytozome.jgi. doe.gov/info/SbicolorWray_v1_1). Older versions of the genome assemblies have been refined to improve order and coverage to get improved genome assemblies like v3.1.1 [113] and v5.1 (https://phytozome.jgi.doe.gov/info/Sbico lor_v5_1).

A strong genomic synteny is noted between the genomes of pearl millet, sorghum, and foxtail millet, with a shared set of 14,398 genes. Specifically, the pairing of pearl millet and sorghum reveals 15,078 common genes, while pearl millet and foxtail millet show 15,887 shared genes. Sorghum and foxtail millet exhibit 16,688 genes in common [147, 169]. The details of genome sequence resources available for millets are summarized in Table 1a.

Pan-genome sequencing offers an advantage over conventional genome sequencing by assembling multiple genotypes, thereby incorporating novel genomic regions into the reference [167]. A pan-genome encompasses the total genes of a biological clade, such as a species, consisting of a set of core genes shared by all individuals and a set of dispensable (or variable) genes partially shared or individual-specific [167]. In the case of millet crops, pan-genome sequencing is still in its nascent stages, with few reports available, primarily focusing on sorghum, pearl millet, foxtail millet, and broomcorn millet (Table 1b). These reports have utilized a map-based approach to generate a pan-genome using de novo sequencing techniques across multiple accessions. The knowledge gained from pangenomics studies in millets necessitates integration with QTL/GWASs and resequencing studies to identify beneficial genes and alleles for millet crop improvement. The identified alleles could be effectively deployed in a breeding strategy using NBTs such as CRISPR/Cas-mediated gene editing.

CRISPR/Cas-mediated gene editing toolbox in millets

A typical gene editing construct consists of a sgRNA sequence driven by *U6/U3* pol III promoters, a gene coding for a nuclease protein such as Cas9 driven by constitutive promoters such as *ubiquitin*, *CaMV35S* etc., a reporter gene to facilitate the selection of putative transformants such as GFP, RFP etc. and an antibiotic/herbicide resistance gene to select positive transformants in plant transformation. This section summarizes the details of each component for millet crops as a part of the editing tool kit (Fig. 1).

Guide RNA

The success of gene editing depends upon precisely designing sgRNAs and choosing an appropriate target site for editing. The designed sgRNA should be highly specific to the target site, showing minimal off-target specificity. Generally, the sgRNA is designed earlier in the exons to knock out the targets completely. This could effectively terminate the translation by introducing a premature termination codon (PTC) in the target DNA sequence [58]. However, it is not recommended to design a sgRNA very close to start codon ATG or intron-exon junctions as it does not lead to knockout because of enhanced activity non-sense mediated decay destroying the PTC bearing transcript in a region \geq 50–55 nt from ATG or intron-exon junctions [137].

The choice of a tool for designing a sgRNA depends upon various factors, one of which is the availability of the considered organism's genome in the selected tool, which allows the design of the guide RNA specific to the considered gene of interest and predicts off-targets. Several online software tools are available to streamline the designing guide RNAs process for various plant gene editing techniques [35, 38, 61, 64, 69, 81, 95, 98, 127, 154]. In designing guide RNAs (sgRNAs) for millets, it is important to note that not all online tools provide genomic resources for these specific plants. Among the online tools, CRISPOR is the most versatile, allowing users to design sgRNAs for various millets, including sorghum, foxtail millet, and green millet (Setaria viridis). CRISPR RGEN tools also offer options for designing sgRNAs specific to sorghum and green millet, while CHOPCHOP only allows sgRNA designing for sorghum.

sgRNA designing tools such as RGEN BE-Designer [69] and PnB Designer [154] for base editing and PrimeDesign [64], pegFinder [35] and PlantPegDesigner [95] for prime editing typically do not require specific organism input when designing sgRNAs. Therefore, they can effectively be used for designing sgRNAs in millets without the need for plantspecific genomic resources. This flexibility makes them valuable resources for researchers working on gene editing in millets, where such resources may be limited compared to more extensively studied plant genomes. A significant limitation of these tools is their inability to analyze the offtargets of the designed sgRNAs. Consequently, researchers must manually analyze the off-targets of the chosen sgR-NAs using secondary tools and databases containing genome sequence information of millets. Considerable attention must be directed towards integrating newly sequenced genome assemblies of millet crops into sgRNA designing tools. This integration will greatly assist researchers working on millets in effectively designing sgRNAs for various millets and analyzing the off-targets of selected sgRNAs within the same user interface of the tool, facilitating more targeted and accurate gene editing in millet crops.

Cas nucleases

The emergence of CRISPR/Cas9-mediated gene editing marked one of the most pivotal discoveries of this century, stemming from the characterization of the innovative nuclease Cas9. This nuclease, belonging to the class II bacterial adaptive immune system from S. pyogenes, revolutionized the field of molecular biology [8, 15]. A typical Cas9 nuclease can recognise a guanine-rich PAM sequence (NGG) and introduce a double-strand break (DSB) at the site of sgRNA binding [15]. Since the discovery of CRISPR/ Cas-mediated gene editing, the Cas9 endonuclease has been modified for its expression in eukaryotic plant systems and is termed plant-codon optimized Cas9 or pcoCas9. Apart from the optimized codon preferences for plant systems, another essential feature of Cas9 is including a nuclear localization signal (NLS) in its sequence to ensure its localization to the nucleus. Many studies have been conducted in various plants using plant-codon-optimized Cas9 [42, 50, 71, 73, 77, 90, 151]. The pcoCas9 has also been validated and employed to edit genes in millet crops, including genes of sorghum and green millet (Table 2). In addition to Cas9, numerous variants of Cas endonucleases variants have been documented, including Cas12a, which identifies T-rich PAM sequences and generates overhangs at the DSB site [11, 198], and Cas13a, facilitating editing at the single-stranded RNA level [1, 76, 193]. While the utilization of newer forms of Cas nucleases like Cas12a and Cas13 hasn't been documented in millet crops thus far, their potential significance in the millet editing toolbox is noteworthy, particularly in scenarios requiring editing of T-rich regions or RNA interference.

Although CRISPR/Cas9-mediated gene editing technology is highly beneficial, it has certain limitations, as the indels introduced by the technology are random and lack precision. This limitation is overcome by a base editing tool which introduces precise base substitutions in a programmable manner without requiring an external template or causing DNA DSBs [51, 117]. The nuclease used in base editors is a fusion of Cas9 nuclease along with a deaminase enzyme. These editors use Cas9 nickase and a deaminase domain to enable precise A/T to G/C base conversions in the case of Adenine Base Editors (ABE) and C/G to T/A base conversions in the case of Cytosine Base editors (CBE), holding promise for developing new crop traits [171].

Cytosine and adenine base editors have demonstrated their efficacy in a variety of major crop species and model plants, allowing for precise modifications of genes linked to single nucleotide polymorphisms (SNPs) [33, 86, 87, 171, 187, 191, 218]. However, there is only one report on using base editors for crop improvement in foxtail millet, which employs base editing for precise base substitutions in the *acetolactate synthase* (*ALS*) and *acetyl-coenzyme A carboxylase* (*ACC*) genes to enhance herbicide tolerance of the crop [93]. Despite this limited documentation, there is potential for extrapolating the knowledge gained from applying these tools to other plant species. By leveraging the insights acquired through previous reports in other plants, researchers can explore the efficiency of base editing techniques for

А								
Crop	Genotype/cultivar	Assemb	ly level	Year of release	References			
Foxtail millet	Yugu 1	Chromo	some	2012	[13, 158]			
Green millet	A10.1	Chromo	some	2020	[111]			
Pearl millet	PmiG	Chromo	some		[158, 169]			
	Tift-2017	Platinun de nov asseml	o genome	2023	[141]			
	PI 521612	Chromo	some	2023	[158]			
	PI 526529	Chromo	some					
	PI 537069	Chromo	some					
	PI 583800	Chromo	some					
	PmiG	Chromo	some					
	Tifleaf 3	Chromo	some					
	PI 587025	Chromo	some					
	PI 186338	Chromo	some					
	PI 343841	Chromo	some					
	PI 527388	Chromo	some					
	PI 250656	Chromo	some					
Finger millet	ML-365	Scaffold		2017	[63]			
	PR202	Scaffold		2018	[59, 158]			
Proso millet	Landrace (000003	90) Chromo	some	2019	[158, 219]			
	Longmi4	Scaffold		2019	[153]			
Tef	Tsedey (DZ-Cr-37	y) Scaffold		2014	[21]			
Barnyard millet		Chromo	some	2017	[54, 158]			
Sorghum	BTx642	Chromo		2020	https://phytozome	e-next.jgi.doe.gov	/info/SbicolorBT	x642_v1_1
	Rio	Chromo		2019	[39]			
	RTx430	Chromo		2020	https://phytozome			
	SC187	Chromo		2021	http://phytozome-			
	Wray	Chromo		2023	https://phytozome	e.jgi.doe.gov/info	/SbicolorWray_v	1_1
	BTx623	Chromo	some	2009	[131]			
B								
Crop	ac us pa	to. of ccessions sed for an-genome ssembly	No. of pan- genes	Percentage/ number of core genes	Percentage/ number of private genes	Percentage/ number of dispensable genes	Year of release	Reference
Broomcorn millet	Graph-based 32 pan-genome construction using <i>de novo</i> assembly	2	59,332	27,727	5533	24,494	2023	[29]
Pearl millet	Graph-based 11 pan-genome construction using <i>de novo</i> assembly.	1	-	46.60–52.08	% 0.73–8.73%	39.75–49.94%	2023	[194]

В								
Сгор	Approach	No. of accessions used for pan-genome assembly	No. of pan- genes	Percentage/ number of core genes	Percentage/ number of private genes	Percentage/ number of dispensable genes	Year of release	Reference
Foxtail millet	Graph-based pan-genome construction using <i>de novo</i> assembly	80	73,528	23.8%	3.9%	29.4%	2023	[62]
Sorghum	Graph-based pan-genome construction using de novo assembly	13	44,079	36%	3.3%	37.9%	2021	[165]

A) Status of whole genome sequencing (WGS) resources; B) Pan-genome sequencing studies available for millets

enhancing millet crops, thereby contributing to advancements in millet breeding and crop improvement.

Table 1 (continued)

Base editing, limited to C-G to T-A and A-T to G-C substitutions, faces constraints in generating diverse mutations. Prime editing addresses this limitation by allowing eight transversion mutations ($C \rightarrow A$, $C \rightarrow G$, $G \rightarrow C$, $G \rightarrow T$, $A \rightarrow C$, $A \rightarrow T$, $T \rightarrow A$, $T \rightarrow G$) and four transition mutations, as well as small indels [6]. Prime Editors (PE) are emerging as novel tools exploiting the Homology Directed Repair (HDR) pathway for template sequence insertions in plant genomes for crop improvement. Prime editing tools, comprising Cas9 nickase (nCas9) and reverse transcriptase, form a protein complex with prime editing gRNA (pegRNA) to target specified DNA sequences [6].

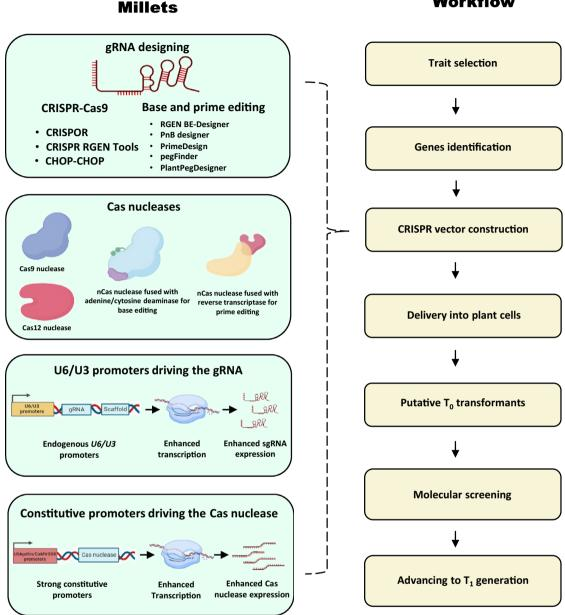
Prime editing has been successfully implemented in other plant species for specific insertions [20, 66, 72, 96, 107, 171]. However, the application of this technique concerning millet crops is still in its early stages, with no reported instances exploring its applicability in this context. Nevertheless, the potential exists to extrapolate knowledge from using prime editing tools in other plant species. By drawing insights from these studies, researchers can investigate the efficiency of prime editing techniques for enhancing millet crops, thereby playing a role in millet breeding and crop improvement.

Various Cas nucleases, including Cas9 and advanced versions like Cas12a, base editors, and prime editors, are accessible for enhancing traits in millet crops through gene editing. While Cas9 endonuclease is effective for trait modification by introducing DSBs, base editors and prime editors offer a targeted approach for trait improvement in millet crops.

Pol III promoters to drive the sgRNA expression

CRISPR/Cas9-mediated gene editing primarily depends upon efficient transcription of a cloned single guide RNA [138]. For this purpose, it is imperative to utilize a strong constitutive promoter to drive the expression of sgRNA for efficient editing in millet crops. RNA pol III promoters drive the expression of small-noncoding RNAs such as 5S rRNAs, t-RNAs, and other snRNAs such as U6 and U3 RNAs [41]. The high and stable snRNA transcriptional activity of RNA Pol III promoters makes them a suitable candidate for driving the expression of sgRNA [133]. U6 and U3 Pol III promoters have quickly become the choice of researchers to drive the expression of sgRNA because of their distinct definition of transcription initiation site viz, G in U6 and A in U3 promoters, as well as their ability to drive the transcription of transcripts of size up to 200 bp [12, 78]. In the past decade, Arabidopsis thaliana U6 (AtU6-26) and Oryza sativa U6 (OsU6) promoters have been extensively used to drive the expression of sgRNAs in dicots and monocots, respectively [49, 71, 213]. Recently, studies have shown that using plant-specific endogenous pol III promoters is more efficient in driving sgRNA expression and ultimately editing the target gene in many plants such as maize [138], wheat [88], soybean [159], grapevine [142], potato [183], camelina [118], chicory [14], apple [25], white spruce [42], lettuce [144] and cotton [102].

In the case of millets, *U6* promoters in sorghum have been characterized for their application in CRISPR/Cas9mediated gene editing. Replacing *OsU6/U3* promoters with *SbU62.3* or *SbU63.1* significantly increased the editing **A. Editing Toolbox in**



B. CRISPR/Cas-mediated gene editing Workflow

Fig. 1 CRISPR/Cas-mediated gene editing in millets. A The editing toolbox in millet comprises bioinformatics tools for designing the guide RNA, different types of Cas nucleases, and promoters. B CRISPR/Cas-mediated gene editing workflow in millets

efficiency. The study also demonstrated the higher editing capability of *SbU62.3* as compared to *SbU63.1* [112]. Preliminary reports of single gene editing in foxtail millet have used rice *OsU6/U3* promoters [10, 34, 164, 179, 205, 206]. In contrast, multiplexed gene editing was demonstrated using *the Cestrum yellow leaf curling virus* (*CmYLCV*) promoter in the case of csy4-based editing [189]. In another multi-gene editing approach, three distinct multiplexing approaches were employed utilizing distinct promoters to drive the sgRNA expression viz. multicomponent transcriptional unit utilizing *OsU3*, *TaU3*, and *AtU6* promoters, Csy4 method utilizing *Panicum virgatum PvUbi* promoter to drive expression of multiple sgRNAs separated by Csy4 hairpins and polycistronic tRNA-gRNA method utilizing *OsU3* promoters to drive the expression of multiple sgRNAs [93].

The comprehensive studies of utilized promoters for gene editing in millets suggest that, except for sorghum, the RNA Pol III U3/U6 promoters have yet to be reported in other

Table 2 Summary of reports for CRISPR/Cas-mediated gene editing studies in sorghum, foxtail millet and green millet. pCoCas9: Plant Codon Optimized Cas9; spCas9: Streptococcus pyo-

Sr. no	Crop	Gene	Trait	Transformation	Vector	Cas nuclease	Promoter for	Promoter for	Editing efficiency	References
				Illetion			Lasy	BRINA		
1	Sorghum	DsRED2	1	Agrobacterium- mediated	pCAMBIA1302	pcoCas9	CaMV35S	AtU6-26	1	[11]
5		SbCENH3	Haploid induction Agrobacterium- mediated	Agrobacterium- mediated	pPHP81561	spCas9	1	I	37-40%	[26]
ŝ		SbKafirin	Increase in digestibility and protein quality	Agrobacterium- mediated	pPZP211	zCas9	I	I	92.4%	[85]
4		SbCAD SbPDS	I	Particle bombardment	pCUBi1390	spCas9	ZmUbi	OsU3	I	[77]
5		SbFT SbGA20x5	Flowering	Agrobacterium- mediated	pTF101.1	spCas9	ZmUbi–I	OsU6	33.3% 83.3%	[24]
9		SbLGI	leaf inclination angle	Particle bombardment	sLGE1925	spCas9	CaMV35S	OsU6	I	[17]
7		SbBADH2	Fragrance	Agrobacterium- mediated	pYLCRISPR- Cas9	spCas9	Ubi	OsU6 and OsU3	I	[200]
×		Sbk1C5 SbgKAF1	Protein digestibility	Agrobacterium- mediated	p1C, p2C, p3C	pcoCas9	Ubil	OsU3	I	[48]
6		SbWRKY50	Inhibition of chlorophyll degradation	Agrobacterium- mediated	pYLCRISPR- Cas9-MB	1	I	OsU6a	I	[31]
10		SbCCD7 and SbCCD8	Strigolactone biosynthesis	Agrobacterium- mediated	pBUN421	spCas9	Ubi	TaU3	1	[57]
11		β-kafirin GHD7 γ-kafirin	Standardizing endogenous U6 promoters	Particle bombardment	pYLCRISPR/ Cas9Pubi-B	zCas9	ZmUbi–I	Sb U62.3 Sb U63.1	55.6-100%	[112]
12		SbLgs1 SbMTL SbKaf	I	Agrobacterium- mediated	pPHP87984 pPHP87098	spCas9	Ubi	U6	74.2–92.9%	[27]
13	Foxtail millet	SiPDS	I	Protoplast transformation	pCAMBIA1301	spCas9	CaMV35S	OsU3	10.2%	[94]
14		SiMTL	Haploid induction	Agrobacterium- mediated	I	spCas9	ZmUbi–1	OsU3	1	[34]
15		SiNP1	Male sterility	Agrobacterium- mediated	pYLCRISPR/ Cas9-MH		pUbi CaMV35S	U6/U3	1	[206]
16		SiAUXI	Lateral root development	Agrobacterium- mediated	pYLCRISPR/ Cas9-MH	spCas9	pUbi CaMV35S	OsU6/U3	1	[164]

Table 2 (continued)	ntinued)									
Sr. no Crop		Gene	Trait	Transformation method	Vector	Cas nuclease	Promoter for Cas9	Promoter for gRNA	Editing efficiency References	References
17		SiFMBP, SiDof4, SiBADH2,	Multiplexing using MCTU system	Agrobacterium- mediated	pHUE411	spCas9	. 1	OsU3, TaU3, and AtU6	30.2-42.3%	[93]
		SiGBSS1, SiIPK1	Multiplexing using Csy4 system		pHUE411	I	PvUbi			
			Multiplexing using PTG system		pHUE411	spCas9	I	OsU3		
			Separate gRNAs for knockout		pHUE411	spCas9	I	OsU3		
18		SiALS SiACC	Herbicide tolerance	Protoplast Transfection	pHUE411	CBE ABE	ZmUbi	OsU3	0.01–0.14% 5.16–7.77%	[93]
19		SiPKS2	Cytoplasmic male sterility	Agrobacterium- mediated	pYLCRISPR/ Cas9- MH	spCas9	pUbi	OsU6a	I	[205]
20		SiBADH2	Fragrance	Agrobacterium- mediated	pYLCRISPR/ Cas9-Pubi-H	spCas9	pUbi	OsU6a	I	[208]
21 Gree	Green millet	SvLes1	Seed shattering	Agrobacterium- mediated	pTRANS_250d	spCas9	PvUbil	AtU6	I	[111]
22		SvDrmla, SvDrmlb, SvMs26	Optimization multiplex CRISPR/Cas9	Agrobacterium- mediated	pMOD_A1510	pcoCas9 with Csy4	ZmUbi	CmYLCV	73–100%	[189]
		SvMs45	Optimization multiplex CRISPR/Cas9		pMOD_A1110 (with tRNA system)	pcoCas9	ZmUbi	CmYLCV		
			Optimization multiplex CRISPR/Cas9		pMG198 pMG199 (tRNA system)	pcoCas9	ZmUbi	CmYLCV		
			Optimization multiplex CRISPR/Cas9		pMG201 pMG202(tRNA system)	pcoCas9 with Trex2	ZmUbi	CmYLCV		
23		SvFON2	Inflorescence meristem size	Agrobacterium- mediated	pTRANS_250d	spCas9	CaMV35S	AtU6	29%	[216]

millets. This puts forward an immediate need to identify the RNA Pol III genes and their respective promoters in millet crops, especially in crops like foxtail millet, for which the complete genome is already available in the public domain. Following this, the identified promoters could be employed and validated for their application to significantly increase the editing efficiency in millet crops in the future.

Promoters driving the cas nuclease gene expression

Successful integration of the nuclease gene in the plant genome during CRISPR/Cas-mediated gene editing is considered a transgene integration event, and efficient expression of transcript is greatly influenced by the choice of promoter driving the gene [150]. Higher levels of Cas nuclease can increase the editing frequency. Hence, it is imperative to use constitutive promoters to drive the expression of Cas nucleases, which are active in all developmental stages of millet crops. Cauliflower Mosaic Virus 35S promoter (CaMV35S) has been widely used in transgene expression across many plants, but owing to its lower activity at specific developmental stages, attempts have been made to identify constitutive promoters, especially in monocots [36]. Several constitutive promoters have been identified in monocots, which include Zea mays ubiquitin promoter ZmUbi [36, 37, 40], rice ubiquitin promoters RUBQ1 and RUBQ2 [180], rice actin promoters, i.e. Rice Actin1 and Actin2 [60, 129] rice OsCc1 promoter [70], the rice *RbcS* promoter [80].

In the case of millets, the trend of using ZmUbi constitutive promoter for expression of the nuclease gene is observed to be followed in the limited number of available gene editing studies in foxtail millet and green millet. In the case of foxtail millet, the multiplexing and the CBE/ABE approach have employed the ZmUbi promoter to drive the nucleases [93] (Table 2). Similarly, the ZmUbi promoter is preferred for Cas9 expression in an attempt to edit foxtail millet [34, 164, 205, 206] (Table 2) and green millet genes [10, 189] (Table 2). Only one study in foxtail millet highlights using CaMV35S promoter for gene editing [94] (Table 2), while gene editing studies in sorghum are confined to using either ZmUbi or CaMV35s promoter for driving the *Cas9* gene [24, 71] (Table 2).

To meet the experimental needs, researchers are increasingly utilizing crop/tissue-specific promoters capable of driving the expression of nuclease genes in particular developmental stages or parts of the plant, such as egg cell-specific promoters or cell-division-specific promoters, etc. [79]. The strategic application of these promoters in millet crops holds immense potential for achieving precise gene editing tailored to specific plant parts or developmental stages. This approach enables targeted modifications and mitigates potential deleterious editing effects at the whole plant level. Similarly, engineered synthetic promoters designed for precise transcriptional regulation of transgenes could be harnessed to drive the *Cas9* gene expression in millets, potentially enhancing the editing efficiency. Alternatively, the efficacy of established constitutive promoters identified within the plant genome could be evaluated by screening their ability to drive reporter gene expression, such as fluorescent protein or GUS, through in vivo assays. Promoters demonstrating the highest expression levels could then be selected to drive Cas9 expression in millets.

Advancements in millet transformation

Plant transformation allows for the development of plants with novel traits unattainable through traditional breeding. Two main gene delivery methods, physical techniques like particle bombardment and *Agrobacterium*-mediated transformation, successfully enhance crop resilience to climate change and aid in sustainable food production. Genetic transformation is crucial for introducing desired traits into crops, facilitated by an optimal in vitro regeneration system. In the context of CRISPR/Casmediated gene editing, developing an optimal millet regeneration protocol requires considering factors such as transformation methods, type of explants, strains, and vectors to establish an effective transformation method.

Transformation methods

The investigation into optimal transformation methods for specific millets aims to facilitate the creation of CRISPR/ Cas-mediated edited lines. These methods include Agrobacterium-mediated and non-Agrobacterium-mediated techniques like particle bombardment and electroporation, alongside in vitro regeneration processes. Success relies on establishing favourable conditions for gene transfer and improving transformation efficiency. While studies have detailed gene-edited plants in major cereals, such as rice and wheat, limited reports exist for millets. Notably, CRISPR/ Cas9-mediated gene editing has been effectively applied in foxtail millet and sorghum via protoplast transformation and PEG-mediated protoplast transfection [93, 94, 114]. However, similar reports for pearl and finger millet are lacking. Protoplast transfection and particle bombardment hold promise for CRISPR/Cas9, base editing, and prime editing approaches in these millets, suggesting potential avenues for future trait studies.

Biolistic and electroporation gene delivery methods provide genotype-independent transformation for several cereal crops; however, they face limitations in stability, integration, and cost [47]. Researchers increasingly employ precise *Agrobacterium*-mediated transformation to overcome these challenges, ensuring stable gene integration. Successful studies have reported gene-edited plant development in specific millets like foxtail millet and sorghum through Agrobacterium-mediated transformation (Table 2). The success of foxtail millet has positioned it as a potential C₄ model crop, offering insights for other millet transformation methods. Recent research has highlighted the development of gene-edited lines using Agrobacterium-mediated transformation in foxtail millet for diverse agricultural traits, including heterosis [206], double haploid lines [34], lateral root production for domestication [164], herbicide resistance [93], and popcorn-like fragrant [208] traits. Similarly, in sorghum, numerous reports demonstrate the transfer of desired genes for traits such as haploid induction [26], flowering time [24], protein digestibility [48, 85], and strigolactone biosynthesis [57] through Agrobacterium-mediated transformation. However, there are no reports on gene editing in pearl millet and finger millet, potentially due to the limited protocols for efficient transformation.

Selection of suitable explants

Discovering the optimal pairing of transformation methods and cultural environments for each crop has necessitated assessing various explants, spanning from individual cells like protoplasts to embryonic tissues such as meristems, scutellum, or cotyledons, to seedling-derived tissues like apical/axillary meristems, hypocotyl, or leaves, and ultimately exploring in planta alternatives [181]. Various types of explants suitable for transformation methods were employed in transforming millets. These included highly derived embryonic callus from immature embryos, immature inflorescence, shoot tips, leaf segments, pollen grains, and mature seeds [26, 55, 125, 126]. The preference for immature embryos over somatic embryos was recognized as an effective strategy for transforming recalcitrant crop species, particularly cereals [9]. In developing CRISPR/Casmediated edited plants, immature embryos emerged as the most suitable explants, enhancing transformation efficiency through Agrobacterium-mediated transformation [26].

Types of Agrobacterium strains

Agrobacterium-mediated transformation effectiveness hinges on selecting the appropriate strain, with commonly used strains for millet transformations including LBA4404, EHA101, and its derivatives like EHA105, AGL0, and AGL1 [136]. Strains with higher virulence, such as AGL1, often exhibit greater transformation efficiency, albeit with potentially decreased event quality [26]. While LBA4404 auxotrophic strains have traditionally been favoured, a thymidine auxotrophic strain (LBA4404 Thy-) has gained preference for sorghum tissue culture to manage bacterial overgrowth [190]. Notably, the successful development of CRISPR/Cas9-mediated gene-edited lines has been achieved in foxtail millet using *Agrobacterium tumefaciens* strains EHA105 [93, 208] and AGL1 [111].

Developmental regulatory (DR) genes

In vitro, regeneration of recalcitrant crops, including millets, has been difficult to manipulate. However, advancements such as using embryogenic tissue cultures, enabling plant regeneration from single somatic cells, have revolutionized plant transformation protocols [170]. This optimization facilitates gene delivery and enhances tissue development, notably through somatic embryogenesis, which has become a cornerstone in genetic manipulation efforts for millets and other crops. Somatic embryogenesis has been widely used to improve genetic manipulation [145]. Recent research has indicated enhancements in the effectiveness of plant regeneration through tissue culture via the overexpression of plant developmental regulators such as LEAFY COTYLEDON1 [103], LEAFY COTYLEDON2 [157], WUSCHEL (WUS) [220], and BABY BOOM (BBM) [16]. Genes like BBM and WUS are crucial in somatic embryo formation [104].

Various studies have demonstrated enhanced transformation frequencies in maize and sorghum through differential expression of morphogenic genes and innovative transformation approaches [27, 74]. Similarly, research in dicotyledonous plants has shown the induction of de novo meristems without tissue culture using different combinations of DR genes [110]. However, these methods require further optimization for recalcitrant cereal crops to improve transformation efficiency. Recent advancements, such as utilizing fused protein containing a GRF transcription factor and its GIF cofactor, have significantly boosted regeneration efficacy in monocotyledonous and dicotyledonous plants [45]. This strategy has been successfully applied in wheat, citrus, and grapes, drastically increasing regeneration efficiency [45]. Furthermore, combining morphogenic regulator ZmBBM with wheat GRF4-GIF1 has shown a sevenfold increase in regeneration transformation efficiency in maize [32]. Expanding these approaches to millets using DR genes could optimize stable transformation methods for gene editing and improve regeneration efficiency.

Current status of gene editing in millets

There are considerably fewer reports on GE in millet than other major cereal crops. This could be attributed to the need for more efficient regeneration protocols for most millet or the limited research funding available for these crops, predominantly cultivated in developing countries across Africa and Asia. The existing reports, outlined in Table 2, can be categorized based on the specific traits under consideration.

Proof of concept studies

The initial proof-of-concept studies, representing the pioneering applications of CRISPR/Cas-mediated gene editing in millets, follow a similar workflow. These studies demonstrate achievable efficiencies in transformation, regeneration, and editing processes. Often, phenotypic controls are selected as target genes, allowing scorable phenotypes to be observed upon editing. One commonly employed phenotypic control in millets is the gene encoding Phytoene desaturase (PDS), an enzyme crucial for carotenoid biosynthesis. Knocking out this gene typically results in a distinct photobleached or leaf-whitening phenotype attributable to the disruption of the carotenoid biosynthetic pathway [123, 166]. The very first report of gene editing in foxtail millet demonstrates the knock-out of the PDS gene in foxtail millet protoplasts with a mutagenesis efficiency of 10.2%; the mutations obtained were confirmed with Sanger sequencing and Restriction Fragment Length Polymorphism (RFLP) [94]. Similarly, using the biolistic bombardment method, the PDS gene has also been edited as a proof of concept in sorghum [97].

In early proof-of-concept studies in millets, another approach involved the insertion of an out-of-frame fluorescent protein into plant explants via Agrobacterium-mediated T-DNA transfer. This T-DNA also carries a sgRNA targeting the out-of-frame region of the protein. Successful editing of the fluorescent protein gene is expected to render the protein in-frame, resulting in fluorescence in the transformed part. This approach was employed in sorghum to edit an out-of-frame DsRED protein using a specific sgRNA [71]. In a parallel approach, transgenic calli of green millet were generated, incorporating functional Green Fluorescent Protein (GFP) via a transgenic method. Subsequently, these calli were co-transformed with a vector containing sgRNA designed to disrupt the GFP gene. Following this, the editing profiles of 10 transgenic events for GFP were screened using Sanger sequencing. Results revealed that 60% of the T₀ events exhibited biallelic editing of GFP, with no observed editing in the anticipated off-target loci [10].

Agronomic traits

Double haploids (DH) and cytoplasmic male sterility (CMS)

Double haploid (DH) technology is being actively utilized worldwide to produce hybrid cultivars via haploid induction (HI) of plants [28]. DH technology offers a notable advantage in stabilizing the genetic background of hybrid lines within just two generations [52]. This contrasts the traditional approach, which typically necessitates six to eight generations of selfing to achieve homozygosity. A new HI line has been created in foxtail millet, reporting a 2.1% haploid induction rate by targeting *SiMTL* gene coding for pollen-specific phospholipase via CRISPR/ Cas9-mediated mutagenesis [34]. In sorghum, gene editing of sorghum *centromere-specific histone H3* (*SbCENH3*) has been achieved in the prospect of developing haploid inducers with 37–40% editing efficiency [26]. The '*Matrilineal*' (*SbMTL*) gene has also been edited in sorghum to check the effect of the WUSCHEL2 morphogenic gene and ternary vector systems on editing efficiency [27].

Hybrid vigor, a phenomenon widely utilized in agricultural breeding to enhance yields and quality, requires the prevention of self-pollination in the female parent to produce hybrid seeds commercially. Among various strategies to address this issue, inducing male sterility in maternal lines has proven to be the most effective and practical approach [217]. The *SiPKS2* gene has been edited in foxtail millet to generate cytoplasmic male sterile lines [205]. CRISPR/Cas mediated editing of *no pollen 1 (np1)* gene resulted in proteins with immature stop codons and plants with shrivelled anthers without pollens and complete male sterility [206]. Identifying and targeting genes in related crop species can be replicated in millets to produce DH and CMS lines (Table 3; Fig. 2).

Herbicide resistance

Herbicide resistance is another important trait that can be modified using CRISPR/Cas-based gene editing technologies. Herbicides generally function by inhibiting a key enzyme in a metabolically significant pathway, thereby eliminating weeds. The herbicides also deleteriously affect the crop of interest regarding plant growth, yield and quality [46]. Hence, it is imperative to develop millet crops with enhanced herbicide resistance. Acetolactate synthase (ALS) and Acetyl co-enzyme A carboxylase (ACCase) genes have been edited in foxtail millet using CBE and ABE. The study employed CRISPR/Cas-mediated gene editing technologies, including multiplexing strategies like MCTU, PTG, and Csy4, to target specific genes related to agronomic traits. Individual gene editing via protoplast transfection yielded deletions, with editing efficiencies reaching 100% in plants' T₀ generation. Protoplast transfection tests demonstrated editing efficiencies ranging from 30.2 to 45.6% across all three multiplexing approaches. A multicomponent transcriptional unit (MCTU) was further applied to stabilize foxtail millet plants. Additionally, base editing techniques were used, resulting in missense mutations and increased herbicide tolerance in foxtail millet plants, marking the first base editing in millets [93].

While no additional reports of CRISPR/Cas-mediated gene editing studies in millet crops exist, studies targeting specific positions in the *ALS* gene using CBE or HDR have been documented in cereal crops like wheat and rice [20, 92, 160, 177, 203]. Similar investigations have been conducted on target genes such as *ACCase* and *EPSPS* [92, 101, 156]. Moreover, studies targeting genes like *PPO*, *Tub2A*, and *SF3B1* have demonstrated herbicide resistance in rice [19, 100, 130]. Identifying homologs of these genes in millet crops and utilizing gene editing technologies to target them could lead to the development of herbicide-resistant millet crops (Fig. 2) (Table 3).

Domestication related traits

CRISPR/Cas-mediated gene editing technologies are being rapidly utilized in millets to modify domestication-related traits, enabling the creation of elite cultivars in a shorter timeframe than conventional breeding methods. CRISPR/ Cas-mediated editing of Auxin Permease 1 (AUX1), an auxin influx carrier protein, altered panicle and root development, signifying its relevance to root development in foxtail millet. The study also highlighted the identification of haplotype HAP-2412TT in the promoter region of *SiAUX1*, which is associated with lateral root number and has been selected strongly during domestication [164]. Editing in two endogenous sorghum SbFT and SbGA2ox5 genes underlying the Quantitative Trait Loci (QTLs) for flowering time and plant height in sorghum with the editing efficiency of 33.3% and 83.3%, respectively [24]. Seed shattering is another important domestication trait, specifically in millets with smaller grain sizes, such as green millet, which results in significant yield loss [99]. In an interesting study, a gene responsible for shattering in green millet was identified using GWAS as MYB transcription factor SvLes1. CRISPR/Casmediated gene editing of SvLes1-1, an allele responsible for high seed shattering, resulted in the highest tensile strength with the lowest seed shattering [111]. In a compelling study investigating the domestication trait 'gloom coverage' in sorghum, researchers identified a locus, GC1, associated with gloom coverage, which encodes an atypical Gy subunit of the sorghum G protein. The natural variation (gc1-a), characterized by the absence of the C-terminal region of the Gy subunit, led to reduced gloom coverage [192]. Expanding upon this finding, CRISPR/Cas-mediated gene editing technologies could truncate the natural Gy subunit at the C-terminal region, potentially decreasing gloom coverage in millet crops. Reducing lignin content to enhance biofuel production represents another significant domestication trait that holds potential for millet crops (Fig. 2). Efforts have been undertaken across various grass species to decrease lignin content and boost biofuel production. Targeted genes in this endeavor include LIM domain transcription factor (*LIM*) in sugarcane [82], *Coniferaldehyde* 5-Hydroxylase (C5H) in rice [162], 4-coumarate-coenzyme A-ligase 1 (4CL) in switchgrass [128], and Caffeic acid O-methyltransferase (COMT) in sundangrass and barley [7, 84]. Similar strategies can be applied to millet species, particularly in genotypes with high biomass potential, to develop low lignin mutants, thereby augmenting biofuel production (Table 3).

Nutrition, grain quality and yield-related traits

In spite of being highly nutritious crops, efforts have been made in millet to enhance nutritional qualities, grain qualities, and yield-related traits. An interesting study targeted the α -Kafirin protein gene family in sorghum grains to improve protein quality and digestibility. Using a single guide RNA, editing was achieved in 92.4% of T_1 plants. This resulted in decreased α -Kafirin proteins, improved digestibility, and a visible phenotype of reduced vitreous endosperm layer thickness [85]. In a similar study, k1C5 and gKAF1 genes encoding α -Kafirin and γ -Kafirin in sorghum were targeted using three single guide RNAs. Point mutations were introduced at all targeted sites, resulting in seeds with increased in vitro protein digestibility compared to controls despite retaining a thick vitreous endosperm. Further attempts have been made to target the γ -Kafirin gene in sorghum in separate studies [27, 112].

Seed aroma is another trait studied in millets using CRISPR/Cas-mediated gene editing technologies. A CRISPR/Cas9-mediated gene editing technology was utilized to target the sorghum *betaine aldehyde dehydrogenase* (*SbBADH2*) gene, resulting in indels that caused amino acid changes or premature stop codons, leading to the truncation of the SbBADH2 protein. Consequently, the edited lines exhibited heightened 2-acetyl-1-pyrroline (2-AP) accumulation in leaves and seeds, contributing to the enhanced fragrance [200]. Similarly, BADH2 has also been targeted in foxtail millet to enhance the content of 2-AP, resulting in heightened fragrance [208].

The revolutionary CRISPR/Cas-mediated gene editing technique could speed up the millet crop improvement process, specifically in grain yield, by building on the knowledge of other crop species with well-established genomic resources (Fig. 2). Several efforts have been undertaken in cereal crops like rice and wheat to enhance yield using the CRISPR/Cas9-mediated gene editing technology. Notable target genes for grain yield in rice include *LOGL5*, a cytokinin activation enzyme [175], *OsAAP3*, an amino acid transporter [105], grain width and weight 2 (*OsGw2*), *Grain*

 Table 3
 Potential candidate genes for CRISPR/Cas-mediated gene editing in millets for trait improvement including abiotic and biotic stresses, domestication-related traits, agronomic traits, nutrition, grain quality, and yield-related traits

Trait	Gene	Crop	References
Abiotic stresses			
Salinity	STL1	Maize	[185]
	SPL10	Rice	[83]
	PQT3	Rice	[4]
	RR22	Rice	[199]
	SOS1	Rice	[106]
	bHLH024	Rice	[3]
	GI	Rice	[184]
Heat	HSA1	Rice	[139]
	PYL1, PYL4, PYL6	Rice	[115]
Cold	MYB30	Rice	[197]
Heavy metals	Nramp5	Rice	[163]
	HAK1	Rice	[121]
	ARM1	Rice	[178]
Biotic stresses			
Fungal pathogens	EDR1	Wheat	[207]
	MLO	Wheat	[186]
	ERF922	Rice	[176, 215]
	SEC3A	Rice	[109]
	pi21	Rice	[119, 215]
	bar-d1	Rice	[215]
Bacterial blight	SWEET	Rice	[188]
Domestication related traits			
Lateral root development	AUX1	Foxtail millet	[164]
Flowering	FT	Sorghum	[24]
Plant height	GA2ox5	Sorghum	[24]
Seed shattering	MYB transcription factor Les-1	Green millet	[111]
Gloom coverage	gc1-a	Sorghum	[192]
Reduced lignin content	LIM	Sugarcane	[82]
	С5Н	Rice	[168]
	4CL	Switch grass	[128]
	COMT	Sundangrass and barley	[7, 84]
Agronomic traits			
Haploid induction (HI)	MTL	Foxtail millet and sorghum	[27, 34]
	CENH3	Sorghum and wheat	[26, 108]
	DMP	Maize	[212]
Generating male sterile lines	PKS2	Foxtail millet	[205]
	np1	Foxtail millet	[206]
	Msl	Wheat	[124]
	Ms45	Wheat	[155]
	TMS5	Maize	[<mark>89</mark>]
	csa	Rice	[91]
Herbicide	ALS	Wheat and rice	[20, 92, 160, 177, 203]
	ACCase	Rice	[101]
	EPSPS	Rice	[156]
	PPO	Rice	[130]
	Tub2A	Rice	[100]
	SF3B1	Rice	[130]

The Nucleus

Table 3 (continued)

Trait	Gene	Cron	References
	Gene	Сгор	Kelelelices
Nutrition, grain quality and	1 yield		
Protein digestibility	Kafirin	Sorghum	[27, 85, 112]
Seed aroma	BADH2	Rice, foxtail millet and sorghum	[68, 200, 208]
Grain yield	LOGL5	Rice	[175]
	AAP3	Rice	[105]
	Gw2	Rice and wheat	[209, 214]
	Gn1a, ARE1	Rice and wheat	[201, 214]
	Gs3	Rice	[67, 214]

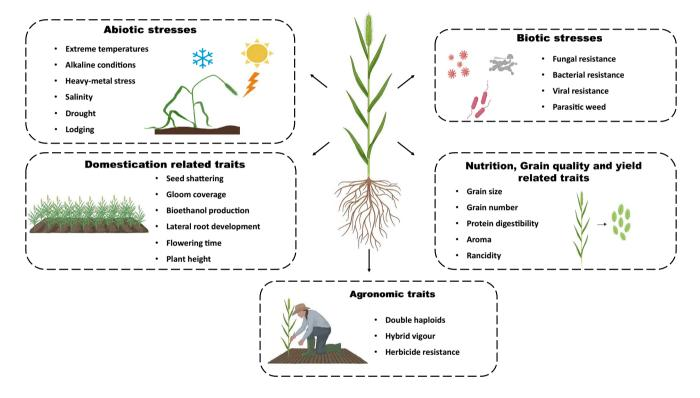


Fig. 2 A list of the potential traits that can be improved in millets through CRISPR/Cas-mediated gene editing

number 1a (OsGn1a, a cytokinin oxidase/dehydrogenase), and Grain size 3 (GS3) [67, 214]. In wheat, target genes such as TaGW2 and ARE1, a homolog of OsGn1a, have been identified [201, 209, 210]. Of particular interest is the focus on grain size-related genes like GS3 and GW2, which can substantially increase grain size in millet crops, particularly those with smaller grain sizes like barnyard millet and tef (Table 3). Crop-specific grain quality genes can also serve as a potential gene for targeting, such as the kafirin gene family, to increase protein digestibility in sorghum, fatty acid desaturases, lipases and lipoxygenase genes in pearl millet to decrease rancidity [2].

Biotic and abiotic stress tolerance

While most millets lack reports highlighting the role of CRISPR/Cas-mediated gene editing for abiotic and biotic stress tolerance, sorghum has a few reports on the subject. In a compelling study, the impact of knocking out *carotenoid cleavage dioxygenase 8* and 7 (*CCD8* and *CCD7*) genes on strigolactone production, plant development, growth, and the parasitic weed 'Striga' was investigated by creating mutants of all gene copies [57]. After editing the *SbCCD8* gene, a significant decrease in orbanchol (a strigolactone precursor) was noted, leading to decreased Striga germination [57].

A notable study identified a significant locus (*AT1*) controlling alkaline tolerance through GWAS in sorghum. Subsequently, CRISPR/Cas9-mediated knockout of this locus in the wheatland background of sorghum led to notably increased alkaline tolerance. The gene *SbAT1* is predicted to encode an unconventional G protein γ subunit, comprising 198 amino acids with a G γ -like domain at the N-terminus and a cysteine-rich domain at the C-terminus. Extending these findings to foxtail millet, knocking out *SiAT1* resulted in millet plants exhibiting enhanced alkaline tolerance [204].

Genes, the negative regulators of biotic and abiotic stress, have been extensively studied using CRISPR/Cas-mediated gene editing in cereals. The studies include gene editing to create tolerance against lodging [43, 56, 65, 168, 174, 202] and other abiotic stresses such as drought, salinity, heavy metal toxicity, cold and heat [140]. Millets are primarily affected by fungal pathogens, with fewer occurrences of bacterial or viral pathogens [44, 116]. In cereals like wheat, candidate genes such as Enhanced Disease Resistance 1 (EDR1) and mildew resistance locus (MLO) have been targeted for defense against fungal pathogens [186, 207]. Similarly, in rice, genes like *Ethylene response* factor 922 (OsERF922), Subunit of Exocyst Complex 3A (OsSEC3A), pi2, and bar-dl have been targeted for fungal Blast [109, 119, 176, 215]. Homology-directed repair (HDR) has also been used to confer resistance against Bacterial Blight by inserting specific fragments into the promoter region of SWEET genes [188]. Leveraging the existing knowledge of potential candidate genes for abiotic and biotic stress tolerance in other crops, the homologs of these genes could be validated using the CRISPR/Cas-mediated gene editing technology to bolster resistance against both biotic and abiotic stresses in millets (Table 3).

Limitations and future prospects

In a very short period, the CRISPR/Cas-mediated gene editing technology has found its application in various areas of plant sciences, including crop improvement and breeding. The prospect of changing a nucleotide sequence with the aid of the CRISPR/Cas9-mediated gene editing technology or making precise nucleotide changes in the case of base and prime editors has opened new horizons in crop improvement. The application of the CRISPR/Cas-mediated gene editing technology has certain limitations, especially for crops like millet. The tool requires stringent genomic information as a foundation, and the non-availability of proper genomic resources in the case of millet crops makes it particularly difficult to find the application of this technology in these crops. Hence, obtaining complete genome assemblies of millet crops whose genome assembly is in draft versions and updating the genome assemblies of already sequenced millet to unveil more genomic information remain the topmost priorities of millet crop improvement [23].

Despite being regarded as nutritious crops with a significant economic impact on smallholder farmers, research aimed at trait improvement in millet crops is severely hindered by the absence of established gene discovery pipelines. To overcome this limitation, it is imperative to integrate knowledge acquired through advanced genotyping tools, such as pan-genomes encompassing multiple genotypes, with insights obtained from omics approaches, including transcriptomics, metabolomics, proteomics, and epigenomics. Creating an integrated omics database would be a first step in this direction. By leveraging this comprehensive understanding, a highly efficient gene discovery pipeline can be established for millets, facilitating targeted trait enhancement and agricultural advancement.

The lack of efficient transformation methods generating a whole plant that can constitutively express sgRNA and Cas nuclease is one of the major limitations of applying the CRISPR/Cas-mediated gene editing technology in millet crops. Hence, particular emphasis should be placed on developing efficient transformation methods for millet. CRISPR/Cas-mediated gene editing technology is prone to off-target modifications if suitable experimental measures are not followed [53]. These off-target modifications may have a deleterious effect on the plant and can also significantly reduce the editing efficiency of the target region. These off-targets can be avoided by designing a sgRNA with a strong affinity to the target region using updated guide RNA designing tools and a choice of highfidelity Cas nucleases [211].

The most significant limitation in applying this technique is the constraints on the commercialization of gene-edited products. Owing to the partially transgenic nature of this technique and the threat of potential off-target effects, getting approval to release the gene-edited crop is time-consuming. Nonetheless, the governments of nations like India, the United States of America, Brazil, the United Kingdom, Australia, New Zealand, and many more are taking steps to speed up this process [152].

Acknowledgements PS acknowledges the financial support from the Department of Science and Technology, Government of India, for the support from the core grant research (CRG) grant file no. DST No:CRG/2019/004305. VS acknowledges the DST INSPIRE fellow-ship from the Department of Science and Technology (DST/INSPIRE Fellowship/IF190079), Government of India, for supporting her doctoral research work. MK acknowledges fellowship support from the Department of Biotechnology, Government of India, in the form of a Junior Research Fellowship (ID: DBT/2022-23/ICRISAT/2065) for his doctoral research work. All the authors have read and approved the manuscript.

Author contributions PSR: Conceptualized the idea and prepared the background information; VS, MK, KY and PSR: Literature survey and

writing. KY and PSR; Editing and evaluation of the draft. All authors read the final version of the manuscript, provided necessary suggestions, and approved it for publication.

Funding Funding was provided by Department of Science and Technology, CRG/2019/004305, Sudhakar Reddy, Department of Science and Technology, DST/INSPIRE Fellowship/IF190079, Vidhi Sapara,Department of Biotechnology, DBT/2022-23/ICRISAT/2065, Mitesh Khisti.

Data availability N/A.

Declarations

Conflict of interest The authors declare no conflict of interest.

Ethical approval N/A.

Informed consent N/A

References

- Abudayyeh OO, Gootenberg JS, Franklin B, Koob J, Kellner MJ, Ladha A, et al. A cytosine deaminase for programmable singlebase RNA editing. Science. 2019;365:382–6.
- Aher RR, Reddy PS, Bhunia RK, Flyckt KS, Shankhapal AR, Ojha R, et al. Loss-of-function of triacylglycerol lipases are associated with low flour rancidity in pearl millet [*Pennisetum* glaucum (L.) R. Br.]. Front Plant Sci. 2022;13:962667.
- 3. Alam MS, Kong J, Tao R, Ahmed T, Alamin M, Alotaibi SS, et al. CRISPR/Cas9 mediated knockout of the OsbHLH024 transcription factor improves salt stress resistance in rice (*Oryza sativa* L.). Plants. 2022;11:1184.
- Alfatih A, Wu J, Jan SU, Zhang Z-S, Xia J-Q, Xiang C-B. Loss of rice paraquat tolerance 3 confers enhanced resistance to abiotic stresses and increases grain yield in field. Plant Cell Environ. 2020;43:2743–54.
- Annor GA, Tyl C, Marcone M, Ragaee S, Marti A. Why do millets have slower starch and protein digestibility than other cereals? Trends Food Sci Technol. 2017;66:73–83.
- Anzalone AV, Randolph PB, Davis JR, Sousa AA, Koblan LW, Levy JM, et al. Search-and-replace genome editing without double-strand breaks or donor DNA. Nature. 2019;576:149–57.
- Assem SK, Basry MA, Taha TA, Abd El-Aziz MH, Alwa T, Fouad WM. Development of an in vitro regeneration system from immature inflorescences and CRISPR/Cas9-mediated gene editing in sudangrass. J Genet Eng Biotechnol. 2023;21:58.
- 8. Barrangou R, Fremaux C, Deveau H, Richards M, Boyaval P, Moineau S, et al. CRISPR provides acquired resistance against viruses in prokaryotes. Science. 2007;315:1709–12.
- 9. Bartlett JG, Alves SC, Smedley M, Snape JW, Harwood WA. High-throughput *Agrobacterium*-mediated barley transformation. Plant Methods. 2008;4:22.
- Basso MF, Duarte KE, Santiago TR, de Souza WR, de Oliveira GB, da Cunha BDB, et al. Efficient genome editing and gene knockout in Setaria viridis with CRISPR/Cas9 directed gene editing by the non-homologous end-joining pathway. Plant Biotechnol. 2021;38:227–38.
- Begemann MB, Gray BN, January E, Gordon GC, He Y, Liu H, et al. Precise insertion and guided editing of higher plant genomes using Cpf1 CRISPR nucleases. Sci Rep. 2017;7:11606.

- 12. Belhaj K, Chaparro-Garcia A, Kamoun S, Nekrasov V. Plant genome editing made easy: targeted mutagenesis in model and crop plants using the CRISPR/Cas system. Plant Methods. 2013;9:39.
- Bennetzen JL, Schmutz J, Wang H, Percifield R, Hawkins J, Pontaroli AC, et al. Reference genome sequence of the model plant Setaria. Nat Biotechnol. 2012;30:555–61.
- Bernard G, Gagneul D, Santos HAD, Etienne A, Hilbert J-L, Rambaud C. Efficient genome editing using CRISPR/Cas9 technology in chicory. Int J Mol Sci. 2019;20:1155.
- 15. Bhaya D, Davison M, Barrangou R. CRISPR-Cas systems in bacteria and archaea: versatile small rnas for adaptive defense and regulation. Annu Rev Genet. 2011;45:273–97.
- Boutilier K, Offringa R, Sharma VK, Kieft H, Ouellet T, Zhang L, et al. Ectopic expression of baby boom triggers a conversion from vegetative to embryonic growth. Plant Cell. 2002;14:1737–49.
- Brant EJ, Baloglu MC, Parikh A, Altpeter F. CRISPR/Cas9 mediated targeted mutagenesis of *LIGULELESS-1* in sorghum provides a rapidly scorable phenotype by altering leaf inclination angle. Biotechnol J. 2021;16:2100237.
- Brink M, Belay G. Plant resources of tropical Africa. 1, Cereals and pulses. Wageningen: PROTA foundation : Backhuys : CTA; 2006.
- Butt H, Eid A, Momin AA, Bazin J, Crespi M, Arold ST, et al. CRISPR directed evolution of the spliceosome for resistance to splicing inhibitors. Genome Biol. 2019;20:73.
- Butt H, Rao GS, Sedeek K, Aman R, Kamel R, Mahfouz M. Engineering herbicide resistance via prime editing in rice. Plant Biotechnol J. 2020;18:2370.
- Cannarozzi G, Plaza-Wüthrich S, Esfeld K, Larti S, Wilson YS, Girma D, et al. Genome and transcriptome sequencing identifies breeding targets in the orphan crop tef (*Eragrostis tef*). BMC Genomics. 2014;15:581.
- 22. Cao XiaoNing CX, Wang JunJie WJ, Wang HaiGang WH, Liu SiChen LS, Chen Ling CL, Tian Xiang TX, et al. The complete chloroplast genome of *Panicum miliaceum*. Mitochondrial DNA Part B. 2017. https://doi.org/10.5555/20183160368.
- 23. Ceasar A. Genome-editing in millets: current knowledge and future perspectives. Mol Biol Rep. 2022;49:773–81.
- Char SN, Wei J, Mu Q, Li X, Zhang ZJ, Yu J, et al. An Agrobacterium-delivered CRISPR/Cas9 system for targeted mutagenesis in sorghum. Plant Biotechnol J. 2020;18:319.
- Charrier A, Vergne E, Dousset N, Richer A, Petiteau A, Chevreau E. (2019) Efficient targeted mutagenesis in apple and first time edition of pear using the system. Front Plant Sci. 10, 40
- Che P, Anand A, Wu E, Sander JD, Simon MK, Zhu W, et al. Developing a flexible, high-efficiency *Agrobacterium* -mediated sorghum transformation system with broad application. Plant Biotechnol J. 2018;16:1388–95.
- 27. Che P, Wu E, Simon MK, Anand A, Lowe K, Gao H, et al. Wuschel2 enables highly efficient CRISPR/Cas-targeted genome editing during rapid de novo shoot regeneration in sorghum. Commun Biol. 2022;5:344.
- 28. Chen HQ, Liu HY, Wang K, Zhang SX, Ye XG. Development and innovation of haploid induction technologies in plants. Yi Chuan Hered. 2020;42:466–82.
- 29. Chen J, Liu Y, Liu M, Guo W, Wang Y, He Q, et al. Pangenome analysis reveals genomic variations associated with domestication traits in broomcorn millet. Nat Genet. 2023;55:2243–54.
- Chen K, Wang Y, Zhang R, Zhang H, Gao C. CRISPR/Cas Genome Editing and Precision Plant Breeding in Agriculture. Annu Rev Plant Biol. 2019;70:667–97.
- 31. Chen W, Zheng Y, Wang J, Wang Z, Yang Z, Chi X, et al. Ethylene-responsive *SBWRKY50* suppresses leaf senescence by

inhibition of chlorophyll degradation in sorghum. New Phytol. 2023;238:1129–45.

- 32. Chen Z, Debernardi JM, Dubcovsky J, Gallavotti A. The combination of morphogenic regulators BABY BOOM and GRF-GIF improves maize transformation efficiency. Biorxiv. 2022;2022–09:506370.
- Cheng Y, Zhang Y, Li G, Fang H, Sretenovic S, Fan A, et al. CRISPR–Cas12a base editors confer efficient multiplexed genome editing in rice. Plant Commun. 2023;4:4.
- 34. Cheng Z, Sun Y, Yang S, Zhi H, Yin T, Ma X, et al. Establishing in planta haploid inducer line by edited SiMTL in foxtail millet (*Setaria italica*). Plant Biotechnol J. 2021;19:1089.
- Chow RD, Chen JS, Shen J, Chen S. A web tool for the design of prime-editing guide RNAs. Nat Biomed Eng. 2021;5:190–4.
- Christensen AH, Quail PH. Ubiquitin promoter-based vectors for high-level expression of selectable and/or screenable marker genes in monocotyledonous plants. Transgenic Res. 1996;5:213–8.
- Christensen AH, Sharrock RA, Quail PH. Maize polyubiquitin genes: structure, thermal perturbation of expression and transcript splicing, and promoter activity following transfer to protoplasts by electroporation. Plant Mol Biol. 1992;18:675–89.
- Concordet J-P, Haeussler M. CRISPOR: intuitive guide selection for CRISPR/Cas9 genome editing experiments and screens. Nucleic Acids Res. 2018;46:W242–5.
- 39. Cooper EA, Brenton ZW, Flinn BS, Jenkins J, Shu S, Flowers D, et al. A new reference genome for Sorghum bicolor reveals high levels of sequence similarity between sweet and grain genotypes: implications for the genetics of sugar metabolism. BMC Genomics. 2019;20:420.
- Cornejo M-J, Luth D, Blankenship KM, Anderson OD, Blechl AE. Activity of a maize ubiquitin promoter in transgenic rice. Plant Mol Biol. 1993;23:567–81.
- 41. Cramer P, Armache K-J, Baumli S, Benkert S, Brueckner F, Buchen C, et al. Structure of eukaryotic RNA polymerases. Annu Rev Biophys. 2008;37:337–52.
- 42. Cui Y, Zhao J, Gao Y, Zhao R, Zhang J, Kong L. Efficient multi-sites genome editing and plant regeneration via somatic embryogenesis in *Picea glauca*. Front Plant Sci. 2021;12:751891.
- 43. Dang Z, Wang Y, Wang M, Cao L, Ruan N, Huang Y, et al. The Fragile culm19 (FC19) mutation largely improves plant lodging resistance, biomass saccharification, and cadmium resistance by remodeling cell walls in rice. J Hazard Mater. 2023;458:132020.
- Das IK, Padmaja PG. Biotic stress resistance in millets. Academic Press; 2016.
- 45. Debernardi JM, Tricoli DM, Ercoli MF, Hayta S, Ronald P, Palatnik JF, et al. A GRF-GIF chimeric protein improves the regeneration efficiency of transgenic plants. Nat Biotechnol. 2020;38:1274–9.
- Dong H, Huang Y, Wang K. The development of herbicide resistance crop plants using CRISPR/Cas9-mediated gene editing. Genes. 2021;12:912.
- Dosad S, Chawla HS. In vitro plant regeneration and transformation studies in millets: current status and future prospects. Indian J Plant Physiol. 2016;21:239–54.
- Elkonin LA, Gerashchenkov GA, Borisenko NV, Kenzhegulov OA, Sarsenova SK, Rozhnova NA, et al. Development of sorghum mutants with improved in vitro protein digestibility by CRISPR/Cas9 editing of kafirin genes. Crop J. 2023;11:1411–8.
- Fauser F, Schiml S, Puchta H. Both CRISPR / C as-based nucleases and nickases can be used efficiently for genome engineering in *A rabidopsis thaliana*. Plant J. 2014;79:348–59.
- 50. Feng Chao FC, Su HanDong SH, Bai Han BH, Wang Rui WR, Liu YaLin LY, Guo XianRui GX, et al. High-efficiency genome editing using a dmc1 promoter-controlled CRISPR/Cas9 system

in maize. Plant biotechnol j. 2018. https://doi.org/10.5555/20193 033105.

- Gaudelli NM, Komor AC, Rees HA, Packer MS, Badran AH, Bryson DI, et al. Programmable base editing of A• T to G• C in genomic DNA without DNA cleavage. Nature. 2017;551:464–71.
- 52. Germana MA. Gametic embryogenesis and haploid technology as valuable support to plant breeding. Plant Cell Rep. 2011;30:839–57.
- Graham N, Patil GB, Bubeck DM, Dobert RC, Glenn KC, Gutsche AT, et al. Plant genome editing and the relevance of off-target changes. Plant Physiol. 2020;183:1453–71.
- 54. Guo L, Qiu J, Ye C, Jin G, Mao L, Zhang H, et al. *Echinochloa crus-galli* genome analysis provides insight into its adaptation and invasiveness as a weed. Nat Commun. 2017;8:1031.
- 55. Gupta P, Raghuvanshi S, Tyagi AK. Assessment of the efficiency of various gene promoters via biolistics in leaf and regenerating seed callus of millets, *Eleusine coracana* and *Echinochloa crusgalli*. Plant Biotechnol. 2001;18:275–82.
- 56. Han Y, Teng K, Nawaz G, Feng X, Usman B, Wang X, et al. Generation of semi dwarf rice (*Oryza sativa* L.) lines by CRISPR/Cas9-directed mutagenesis of OsGA20ox2 and proteomic analysis of unveiled changes caused by mutations. Biotech. 2019;9:387.
- 57. Hao J, Yang Y, Futrell S, Kelly EA, Lorts CM, Nebie B, et al. CRISPR/Cas9-Mediated Mutagenesis of *Carotenoid Cleavage Dioxygenase* (*CCD*) Genes in Sorghum Alters Strigolactone Biosynthesis and Plant Biotic Interactions. Phytobiomes J. 2023;08(22):0053.
- Hassan MM, Zhang Y, Yuan G, De K, Chen J-G, Muchero W, et al. Construct design for CRISPR/Cas-based genome editing in plants. Trends Plant Sci. 2021;26:1133–52.
- Hatakeyama M, Aluri S, Balachadran MT, Sivarajan SR, Patrignani A, Grüter S, et al. Multiple hybrid de novo genome assembly of finger millet, an orphan allotetraploid crop. DNA Res. 2018;25:39–47.
- He C, Lin Z, McElroy D, Wu R. Identification of a rice *Actin 2* gene regulatory region for high-level expression of transgenes in monocots[‡]. Plant Biotechnol J. 2009;7:227–39.
- He C, Liu H, Chen D, Xie W-Z, Wang M, Li Y, et al. CRISPR-Cereal: a guide RNA design tool integrating regulome and genomic variation for wheat, maize and rice. Plant Biotechnol J. 2021;19:2141.
- 62. He Q, Tang S, Zhi H, Chen J, Zhang J, Liang H, et al. A graphbased genome and pan-genome variation of the model plant setaria. Nat Genet. 2023;55:1–11.
- Hittalmani S, Mahesh HB, Shirke MD, Biradar H, Uday G, Aruna YR, et al. Genome and transcriptome sequence of finger millet (*Eleusine coracana* (L.) Gaertn.) provides insights into drought tolerance and nutraceutical properties. BMC Genomics. 2017;18:465.
- 64. Hsu JY, Grünewald J, Szalay R, Shih J, Anzalone AV, Lam KC, et al. Primedesign software for rapid and simplified design of prime editing guide RNAs. Nat Commun. 2021;12:1034.
- Hu X, Cui Y, Dong G, Feng A, Wang D, Zhao C, et al. Using CRISPR-Cas9 to generate semi-dwarf rice lines in elite landraces. Sci Rep. 2019;9:19096.
- Hua K, Jiang Y, Tao X, Zhu J-K. Precision genome engineering in rice using prime editing system. Plant Biotechnol J. 2020;18:2167.
- 67. Huang J, Gao L, Luo S, Liu K, Qing D, Pan Y, et al. The genetic editing of GS3 via CRISPR/Cas9 accelerates the breeding of three-line hybrid rice with superior yield and grain quality. Mol Breed. 2022;42:22.
- Hui S, Li H, Mawia AM, Zhou L, Cai J, Ahmad S, et al. Production of aromatic three-line hybrid rice using novel alleles of *BADH2*. Plant Biotechnol J. 2022;20:59–74.

- Hwang G-H, Jeong YK, Habib O, Hong S-A, Lim K, Kim J-S, et al. PE-designer and PE-analyzer: web-based design and analysis tools for CRISPR prime editing. Nucleic Acids Res. 2021;49:W499-504.
- Jang InCheol JI, Choi WonBin CW, Lee KyungHee LK, Song SangIk SS, Nahm BaekHie NB, Kim JuKon KJ. High-level and ubiquitous expression of the rice cytochrome c gene OsCc1 and its promoter activity in transgenic plants provides a useful promoter for transgenesis of monocots. Plant physiol. 2002. https:// doi.org/10.5555/20023137691.
- Jiang W, Zhou H, Bi H, Fromm M, Yang B, Weeks DP. Demonstration of CRISPR/Cas9/sgRNA-mediated targeted gene modification in arabidopsis, tobacco, sorghum and rice. Nucleic Acids Res. 2013;41:e188–e188.
- 72. Jiang Y-Y, Chai Y-P, Lu M-H, Han X-L, Lin Q, Zhang Y, et al. Prime editing efficiently generates W542L and S6211 double mutations in two ALS genes in maize. Genome Biol. 2020;21:257.
- Jinek M, Chylinski K, Fonfara I, Hauer M, Doudna JA, Charpentier E. A programmable dual-RNA–guided DNA endonuclease in adaptive bacterial immunity. Science. 2012;337:816–21.
- 74. Jones T, Lowe K, Hoerster G, Anand A, Wu E, Wang N, et al. Maize transformation using the morphogenic genes baby boom and wuschel2. In: Kumar S, Barone P, Smith M, editors., et al., Transgenic Plants Methods Protocal. New York: Springer; 2019. p. 81–93. https://doi.org/10.1007/978-1-4939-8778-8_6.
- Karlson CKS, Mohd-Noor SN, Nolte N, Tan BC. CRISPR/ dCas9-based systems: mechanisms and applications in plant sciences. Plants. 2021;10:2055.
- Kim D, Lim K, Kim S-T, Yoon S-H, Kim K, Ryu S-M, et al. Genome-wide target specificities of CRISPR RNA-guided programmable deaminases. Nat Biotechnol. 2017;35:475–80.
- Klimek-Chodacka M, Oleszkiewicz T, Lowder LG, Qi Y, Baranski R. Efficient CRISPR/Cas9-based genome editing in carrot cells. Plant Cell Rep. 2018;37:575–86.
- Kor SD, Chowdhury N, Keot AK, Yogendra K, Chikkaputtaiah C, Sudhakar RP. RNA Pol III promoters—key players in precisely targeted plant genome editing. Front Genet. 2023;13:989199.
- Kummari D, Palakolanu SR, Kishor PK, Bhatnagar-Mathur P, Singam P, Vadez V, et al. An update and perspectives on the use of promoters in plant genetic engineering. J Biosci. 2020;45:1–24.
- Kyozuka J, McElroy D, Hayakawa T, Xie Y, Wu R, Shimamoto K. Light-regulated and cell-specific expression of tomato rbcSgusA and rice rbcS-gusA fusion genes in transgenic rice. Plant Physiol. 1993;102:991–1000.
- Labun K, Montague TG, Gagnon JA, Thyme SB, Valen E. CHOPCHOP v2: a web tool for the next generation of CRISPR genome engineering. Nucleic Acids Res. 2016;44:W272–6.
- Laksana C, Sophiphun O. Reduction of lignin biosynthesis in sugarcane through site-direct mutagenesis of solim transcription factor by using the Crispr/Cas9 system. 2024. https://doi.org/10. 2139/ssrn.4575613.
- Lan T, Zheng Y, Su Z, Yu S, Song H, Zheng X, et al. OsSPL10, a SBP-box gene plays a dual role in salt tolerance and trichome formation in rice (*Oryza sativa* L.). G3 GenesGenomesGenetics. 2019;9:4107–14.
- Lee JH, Won HJ, Hoang Nguyen Tran P, Lee S, Kim H, Jung JH. Improving lignocellulosic biofuel production by CRISPR/ Cas9-mediated lignin modification in barley. GCB Bioenergy. 2021;13:742–52.
- Li A, Jia S, Yobi A, Ge Z, Sato SJ, Zhang C, et al. Editing of an alpha-kafirin gene family increases, digestibility and protein quality in sorghum. Plant Physiol. 2018;177:1425–38.

- Li C, Zong Y, Wang Y, Jin S, Zhang D, Song Q, et al. Expanded base editing in rice and wheat using a Cas9-adenosine deaminase fusion. Genome Biol. 2018;19:59.
- 87. Li Hao LH, Qin RuiYing QR, Liu XiaoShuang LX, Liao ShengXiang LS, Xu RongFang XR, Yang JianBo YJ, et al. CRISPR/Cas9-mediated adenine base editing in rice genome. Rice Sci. 2019. https://doi.org/10.5555/20193147136.
- Li J, Wang Z, He G, Ma L, Deng XW. CRISPR/Cas9-mediated disruption of TaNP1 genes results in complete male sterility in bread wheat. J Genet Genomics. 2020;47:263–72.
- Li J, Zhang H, Si X, Tian Y, Chen K, Liu J, et al. Generation of thermosensitive male-sterile maize by targeted knockout of the ZmTMS5 gene. J Genet Genomics Yi Chuan Xue Bao. 2017;44:465–8.
- Li J-F, Norville JE, Aach J, McCormack M, Zhang D, Bush J, et al. Multiplex and homologous recombination-mediated genome editing in *Arabidopsis* and *Nicotiana benthamiana* using guide RNA and Cas9. Nat Biotechnol. 2013;31:688–91.
- 91. Li Q, Zhang D, Chen M, Liang W, Wei J, Qi Y, et al. Development of japonica photo-sensitive genic male sterile rice lines by editing carbon starved anther using CRISPR/Cas9. J Genet Genomics Yi Chuan Xue Bao. 2016;43:415–9.
- Li Y, Zhu J, Wu H, Liu C, Huang C, Lan J, et al. Precise base editing of non-allelic acetolactate synthase genes confers sulfonylurea herbicide resistance in maize. Crop J. 2020;8:449–56.
- Liang Z, Wu Y, Ma L, Guo Y, Ran Y. Efficient genome editing in Setaria italica using CRISPR/Cas9 and base editors. Front Plant Sci. 2022;12:815946.
- 94. Lin C, Hsu C, Yang L, Lee L, Fu J, Cheng Q, et al. Application of protoplast technology to CRISPR/Cas9 mutagenesis: from single-cell mutation detection to mutant plant regeneration. Plant Biotechnol J. 2018;16:1295–310.
- Lin Q, Jin S, Zong Y, Yu H, Zhu Z, Liu G, et al. High-efficiency prime editing with optimized, paired pegRNAs in plants. Nat Biotechnol. 2021;39:923–7.
- Lin Q, Zong Y, Xue C, Wang S, Jin S, Zhu Z, et al. Prime genome editing in rice and wheat. Nat Biotechnol. 2020;38:582-5.
- Liu G, Li J, Godwin ID. Genome editing by CRISPR/Cas9 in sorghum through biolistic bombardment. In: Zhao Z-Y, Dahlberg J, editors. Sorghum. New York: Springer; 2019. p. 169–83.
- Liu H, Ding Y, Zhou Y, Jin W, Xie K, Chen L-L. CRISPR-P 2.0: an improved tool for genome editing in plants. Mol Plant. 2017;10:530–2.
- Liu H, Fang X, Zhou L, Li Y, Zhu C, Liu J, et al. Transposon insertion drove the loss of natural seed shattering during foxtail millet domestication. Mol Biol Evol. 2022;39:msac078.
- Liu L, Kuang Y, Yan F, Li S, Ren B, Gosavi G, et al. Developing a novel artificial rice germplasm for dinitroaniline herbicide resistance by base editing of OsTubA2. Plant Biotechnol J. 2021;19:5.
- Liu X, Qin R, Li J, Liao S, Shan T, Xu R, et al. A CRISPR-Cas9-mediated domain-specific base-editing screen enables functional assessment of ACCase variants in rice. Plant Biotechnol. 2020;18:1845.
- Long L, Guo D-D, Gao W, Yang W-W, Hou L-P, Ma X-N, et al. Optimization of CRISPR/Cas9 genome editing in cotton by improved sgRNA expression. Plant Methods. 2018;14:85.
- Lotan T, Ohto M, Yee KM, West MAL, Lo R, Kwong RW, et al. Arabidopsis LEAFY COTYLEDON1 is sufficient to induce embryo development in vegetative cells. Cell. 1998;93:1195–205.
- 104. Lowe K, La Rota M, Hoerster G, Hastings C, Wang N, Chamberlin M, et al. Rapid genotype "independent" Zea mays L. (maize) transformation via direct somatic embryogenesis. Vitro Cell Dev Biol - Plant. 2018;54:240–52.

- 105. Lu K, Wu B, Wang J, Zhu W, Nie H, Qian J, et al. Blocking amino acid transporter *Os AAP 3* improves grain yield by promoting outgrowth buds and increasing tiller number in rice. Plant Biotechnol J. 2018;16:1710–22.
- Lu Y, Tian Y, Shen R, Yao Q, Wang M, Chen M, et al. Targeted, efficient sequence insertion and replacement in rice. Nat Biotechnol. 2020;38:1402–7.
- 107. Lu Y, Tian Y, Shen R, Yao Q, Zhong D, Zhang X, et al. Precise genome modification in tomato using an improved prime editing system. Plant Biotechnol J. 2021;19:415.
- Lv J, Yu K, Wei J, Gui H, Liu C, Liang D, et al. Generation of paternal haploids in wheat by genome editing of the centromeric histone CENH3. Nat Biotechnol. 2020;38:1397–401.
- 109. Ma J, Chen J, Wang M, Ren Y, Wang S, Lei C, et al. Disruption of OsSEC3A increases the content of salicylic acid and induces plant defense responses in rice. J Exp Bot. 2018;69:1051–64.
- Maher MF, Nasti RA, Vollbrecht M, Starker CG, Clark MD, Voytas DF. Plant gene editing through de novo induction of meristems. Nat Biotechnol. 2020;38:84–9.
- 111. Mamidi S, Healey A, Huang P, Grimwood J, Jenkins J, Barry K, et al. A genome resource for green millet Setaria viridis enables discovery of agronomically valuable loci. Nat Biotechnol. 2020;38:1203–10.
- 112. Massel K, Lam Y, Hintzsche J, Lester N, Botella JR, Godwin ID. Endogenous U6 promoters improve CRISPR/Cas9 editing efficiencies in Sorghum bicolor and show potential for applications in other cereals. Plant Cell Rep. 2022;41:489–92.
- 113. McCormick RF, Truong SK, Sreedasyam A, Jenkins J, Shu S, Sims D, et al. The *Sorghum bicolor* reference genome: improved assembly, gene annotations, a transcriptome atlas, and signatures of genome organization. Plant J. 2018;93:338–54.
- 114. Meng R, Wang C, Wang L, Liu Y, Zhan Q, Zheng J, et al. An efficient sorghum protoplast assay for transient gene expression and gene editing by CRISPR/Cas9. PeerJ Inc. 2020;8:e10077.
- 115. Miao C, Xiao L, Hua K, Zou C, Zhao Y, Bressan RA, et al. Mutations in a subfamily of abscisic acid receptor genes promote rice growth and productivity. Proc Natl Acad Sci. 2018;115:6058–63.
- 116. Mohan N, Ahlawat J, Sharma L, Pal A, Rao P, Redhu M, et al. Engineered nanoparticles a novel approach in alleviating abiotic and biotic stress in millets: a complete study. Plant Stress 2023; 100223.
- 117. Molla KA, Sretenovic S, Bansal KC, Qi Y. Precise plant genome editing using base editors and prime editors. Nat Plants. 2021;7:1166–87.
- Morineau C, Bellec Y, Tellier F, Gissot L, Kelemen Z, Nogué F, et al. Selective gene dosage by CRISPR -Cas9 genome editing in hexaploid *Camelina sativa*. Plant Biotechnol J. 2017;15:729–39.
- 119. Nawaz G, Usman B, Peng H, Zhao N, Yuan R, Liu Y, et al. Knockout of Pi21 by CRISPR/Cas9 and iTRAQ-based proteomic analysis of mutants revealed new insights into M. oryzae resistance in elite rice line. Genes. 2020;11:735.
- 120. Nie X, Zhao X, Wang S, Zhang T, Li C, Liu H, et al. Complete chloroplast genome sequence of Broomcorn Millet (*Panicum miliaceum* L) and comparative analysis with other Panicoideae species. Agronomy. 2018;8:159.
- 121. Nieves-Cordones M, Mohamed S, Tanoi K, Kobayashi NI, Takagi K, Vernet A, et al. Production of low-Cs+ rice plants by inactivation of the K+ transporter OsHAK1 with the CRISPR-Cas system. Plant J. 2017;92:43–56.
- Nithiyanantham S, Kalaiselvi P, Mahomoodally MF, Zengin G, Abirami A, Srinivasan G. Nutritional and functional roles of millets—A review. J Food Biochem. 2019. https://doi.org/10. 1111/jfbc.12859.
- Odipio J, Alicai T, Ingelbrecht I, Nusinow DA, Bart R, Taylor NJ. Efficient genome editing of phytoene desaturase in cassava.

Front Plant Sci. 2017. https://doi.org/10.3389/fpls.2017.01780/full.

- 124. Okada A, Arndell T, Borisjuk N, Sharma N, Watson-Haigh NS, Tucker EJ, et al. CRISPR/Cas9-mediated knockout of Ms1 enables the rapid generation of male-sterile hexaploid wheat lines for use in hybrid seed production. Plant Biotechnol J. 2019;17:1905–13.
- 125. O'Kennedy MM, Smith G, Botha FC, Hare PD. Improved regeneration efficiency of a pearl millet (*Pennisetum glaucum* [L.] R. Br.) breeding line. South Afr J Bot. 2004;70:502–8.
- 126. O'Kennedy MM, Stark HC, Dube N. Biolistic-mediated transformation protocols for maize and pearl millet using pre-cultured immature zygotic embryos and embryogenic tissue. Methods Mol Biol Clifton NJ. 2011;710:343–54.
- Park J, Bae S, Kim J-S. Cas-Designer: a web-based tool for choice of CRISPR-Cas9 target sites. Bioinformatics. 2015;31:4014–6.
- 128. Park J-J, Yoo CG, Flanagan A, Pu Y, Debnath S, Ge Y, et al. Defined tetra-allelic gene disruption of the 4-coumarate:coenzyme A ligase 1 (Pv4CL1) gene by CRISPR/ Cas9 in switchgrass results in lignin reduction and improved sugar release. Biotechnol Biofuels. 2017;10:284.
- 129. Park S-H, Yi N, Kim YS, Jeong M-H, Bang S-W, Choi YD, et al. Analysis of five novel putative constitutive gene promoters in transgenic rice plants. J Exp Bot. 2010;61:2459–67.
- de Pater S, Klemann BJ, Hooykaas PJ. True gene-targeting events by CRISPR/Cas-induced DSB repair of the PPO locus with an ectopically integrated repair template. Sci Rep. 2018;8:3338.
- Paterson AH, Bowers JE, Bruggmann R, Dubchak I, Grimwood J, Gundlach H, et al. The sorghum bicolor genome and the diversification of grasses. Nature. 2009;457:551–6.
- 132. Patil DA. Agrobiodiversity and advances in the development of millets in changing environment. In: Roychowdhury R, Choudhury S, Hasanuzzaman M, Srivastava S, editors. Sustain agric era clim change. Switzerland: Springer; 2020. p. 643–73. https://doi. org/10.1007/978-3-030-45669-6_27.
- Paule MR, White RJ. Survey and summary transcription by RNA polymerases I and III. Nucleic Acids Res. 2000;28:1283–98.
- 134. Peng R, Zhang B. Foxtail millet: a new model for C4 plants. Trends Plant Sci. 2021;26:199–201.
- 135. Perumal S, Jayakodi M, Kim D-S, Yang T, Natesan S. The complete chloroplast genome sequence of Indian barnyard millet, *Echinochloa frumentacea* (Poaceae). Mitochondrial DNA Part B. 2016;1:79–80.
- 136. Plaza-Wüthrich S, Tadele Z. Millet improvement through regeneration and transformation. Biotechnol Mol Biol Rev. 2012;7:48–61.
- 137. Popp MW, Maquat LE. Leveraging rules of nonsense-mediated mRNA decay for genome engineering and personalized medicine. Cell. 2016;165:1319–22.
- 138. Qi X, Dong L, Liu C, Mao L, Liu F, Zhang X, et al. Systematic identification of endogenous RNA polymerase III promoters for efficient RNA guide-based genome editing technologies in maize. Crop J. 2018;6:314–20.
- 139. Qiu Z, Kang S, He L, Zhao J, Zhang S, Hu J, et al. The newly identified *heat-stress sensitive albino 1* gene affects chloroplast development in rice. Plant Sci. 2018;267:168–79.
- Rahman M, Zulfiqar S, Raza MA, Ahmad N, Zhang B. Engineering abiotic stress tolerance in crop plants through CRISPR genome editing. Cells. 2022;11:3590.
- 141. Ramu P, Srivastava RK, Sanyal A, Fengler K, Cao J, Zhang Y, et al. Improved pearl millet genomes representing the global heterotic pool offer a framework for molecular breeding applications. Commun Biol. 2023;6:902.
- 142. Ren C, Liu Y, Guo Y, Duan W, Fan P, Li S, et al. Optimizing the CRISPR/Cas9 system for genome editing in grape by using grape

promoters. Hortic Res. 2021. https://doi.org/10.1038/s41438-021-00489-z/6446681.

- 143. Ren X, Chen J, Molla MM, Wang C, Diao X, Shen Q. In vitro starch digestibility and in vivo glycemic response of foxtail millet and its products. Food Funct R Soc Chem. 2016;7:372–9.
- 144. Riu Y-S, Kim GH, Chung KW, Kong S-G. Enhancement of the CRISPR/Cas9-based genome editing system in lettuce (*Lactuca sativa* L) using the endogenous U6 promoter. Plants. 2023;12:878.
- Salaün C, Lepiniec L, Dubreucq B. Genetic and molecular control of somatic embryogenesis. Plants. 2021;10:1467.
- 146. Saleh ASM, Zhang Q, Chen J, Shen Q. Millet grains: nutritional quality, processing, and potential health benefits. Compr Rev Food Sci Food Saf. 2013;12:281–95.
- 147. Satyavathi CT, Solanki RK, Kakani RK, Bharadwaj C, Singhal T, Padaria J, et al. Genomics assisted breeding for abiotic stress tolerance in millets. In: Rajpal VR, Sehgal D, Kumar A, Raina SN, editors., et al., Genomics assist breed of crops for abiotic stress tolerance: Springer International Publishing; 2019. p. 241–255. https://doi.org/10.1007/978-3-319-99573-1_13.
- 148. Sebastin R, Lee G-A, Lee KJ, Shin M-J, Cho G-T, Lee J-R, et al. The complete chloroplast genome sequences of little millet (Panicum sumatrense Roth ex Roem. and Schult). (Poaceae). Mitochondrial DNA Part B. 2018;3:719–20.
- 149. Sebastin R, Lee KJ, Cho G-T, Lee J-R, Shin M-J, Kim S-H, et al. The complete chloroplast genome sequence of Japanese millet *Echinochloa esculenta* (A. braun) H. scholz (Poaceae). Mitochondrial DNA Part B. 2019;4:1392–3.
- 150. Shah SH, Jan SA, Ahmad N, Khan SU, Kumar T, Iqbal A, et al. Use of different promoters in transgenic plant development: current challenges and future perspectives. Am Eurasian J Agric Env Sci. 2015;15:664.
- 151. Shan Q, Wang Y, Li J, Zhang Y, Chen K, Liang Z, et al. Targeted genome modification of crop plants using a CRISPR-Cas system. Nat Biotechnol. 2013;31:686–8.
- 152. Sharma KK, Palakolanu SR, Bhattacharya J, Shankhapal AR, Bhatnagar-Mathur P. CRISPR for accelerating genetic gains in under-utilized crops of the drylands: progress and prospects. Front Genet. 2022;13:999207.
- 153. Shi J, Ma X, Zhang J, Zhou Y, Liu M, Huang L, et al. Chromosome conformation capture resolved near complete genome assembly of broomcorn millet. Nat Commun. 2019;10:464.
- Siegner SM, Karasu ME, Schröder MS, Kontarakis Z, Corn JE. PnB Designer: a web application to design prime and base editor guide RNAs for animals and plants. BMC Bioinformatics. 2021;22:101.
- 155. Singh M, Kumar M, Albertsen MC, Young JK, Cigan AM. Concurrent modifications in the three homeologs of Ms45 gene with CRISPR-Cas9 lead to rapid generation of male sterile bread wheat (*Triticum aestivum* L). Plant Mol Biol. 2018;97:371–83.
- 156. Sony SK, Kaul T, Motelb KFA, Thangaraj A, Bharti J, Kaul R, et al. CRISPR/Cas9-mediated homology donor repair base editing confers glyphosate resistance to rice (*Oryza sativa* L). Front Plant Sci. 2023;14:1122926.
- 157. Stone SL, Kwong LW, Yee KM, Pelletier J, Lepiniec L, Fischer RL, et al. *LEAFY COTYLEDON2* encodes a B3 domain transcription factor that induces embryo development. Proc Natl Acad Sci. 2001;98:11806–11.
- 158. Sun M, Yan H, Zhang A, Jin Y, Lin C, Luo L, et al. Milletdb: a multi-omics database to accelerate the research of functional genomics and molecular breeding of millets. Plant Biotechnol J. 2023;21:2348–57.
- Sun X, Hu Z, Chen R, Jiang Q, Song G, Zhang H, et al. Targeted mutagenesis in soybean using the CRISPR-Cas9 system. Sci Rep. 2015;5:10342.

- 160. Sun Y, Zhang X, Wu C, He Y, Ma Y, Hou H, et al. Engineering herbicide-resistant rice plants through CRISPR/Cas9-mediated homologous recombination of acetolactate synthase. Mol Plant. 2016;9:628–31.
- Tadele Z. Orphan crops: their importance and the urgency of improvement. Planta. 2019;250:677–94.
- 162. Takeda Y, Suzuki S, Tobimatsu Y, Osakabe K, Osakabe Y, Ragamustari SK, et al. Lignin characterization of rice CONIFERAL-DEHYDE 5-HYDROXYLASE loss-of-function mutants generated with the CRISPR /Cas9 system. Plant J. 2019;97:543–54.
- 163. Tang L, Mao B, Li Y, Lv Q, Zhang L, Chen C, et al. Knockout of OsNramp5 using the CRISPR/Cas9 system produces low Cdaccumulating indica rice without compromising yield. Sci Rep. 2017;7:14438.
- 164. Tang S, Shahriari M, Xiang J, Pasternak T, Igolkina A, Aminizade S, et al. The role of AUX1 during lateral root development in the domestication of the model C4 grass *Setaria italica*. J Exp Bot. 2022;73:2021–34.
- 165. Tao Y, Luo H, Xu J, Cruickshank A, Zhao X, Teng F, et al. Extensive variation within the pan-genome of cultivated and wild sorghum. Nat Plants. 2021;7:766–73.
- 166. Tian S, Jiang L, Gao Q, Zhang J, Zong M, Zhang H, et al. Efficient CRISPR/Cas9-based gene knockout in watermelon. Plant Cell Rep. 2017;36:399–406.
- Tranchant-Dubreuil C, Rouard M, Sabot F. Plant pangenome: impacts on phenotypes and evolution. Annual plant review. 2019
- Tu B, Tao Z, Wang S, Zhou L, Zheng L, Zhang C, et al. Loss of Gn1a/OsCKX2 confers heavy-panicle rice with excellent lodging resistance. J Integr Plant Biol. 2022;64:23–38.
- Varshney RK, Shi C, Thudi M, Mariac C, Wallace J, Qi P, et al. Pearl millet genome sequence provides a resource to improve agronomic traits in arid environments. Nat Biotechnol. 2017;35:969–76.
- 170. Vasil IK. Progress in the regeneration and genetic manipulation of cereal crops. Nat Biotechnol. 1988;6:397–402.
- 171. Veillet F, Perrot L, Chauvin L, Kermarrec M-P, Guyon-Debast A, Chauvin J-E, et al. Transgene-free genome editing in tomato and potato plants using *Agrobacterium*-mediated delivery of a CRISPR/Cas9 cytidine base editor. Int J Mol Sci. 2019;20:402.
- 172. Vetriventhan M, Azevedo VCR, Upadhyaya HD, Nirmalakumari A, Kane-Potaka J, Anitha S, et al. Genetic and genomic resources, and breeding for accelerating improvement of small millets: current status and future interventions. The Nucleus. 2020;63:217–39.
- Voytas DF, Gao C. Precision genome engineering and agriculture: opportunities and regulatory challenges. PLoS Biol. 2014;12:e1001877.
- 174. Wang C, Feng X, Yuan Q, Lin K, Zhang X, Yan L, et al. Upgrading the genome of an elite japonica rice variety Kongyu 131 for lodging resistance improvement. Plant Biotechnol J. 2023;21:419–32.
- 175. Wang C, Wang G, Gao Y, Lu G, Habben JE, Mao G, et al. A cytokinin-activation enzyme-like gene improves grain yield under various field conditions in rice. Plant Mol Biol. 2020;102:373–88.
- 176. Wang F, Wang C, Liu P, Lei C, Hao W, Gao Y, et al. Enhanced rice blast resistance by CRISPR/Cas9-targeted mutagenesis of the ERF transcription factor gene OsERF922. PLoS ONE. 2016;11:e0154027.
- 177. Wang F, Xu Y, Li W, Chen Z, Wang J, Fan F, et al. Creating a novel herbicide-tolerance OsALS allele using CRISPR/Cas9mediated gene editing. Crop J. 2021;9:305–12.
- 178. Wang F-Z, Xie L-J, Chen Z, Zhang J, Shu W, Xiao S, et al. OsARM1, an R2R3 MYB transcription factor is involved in

regulation of the response to arsenic stress in rice. Front Plant Sci. 2017. https://doi.org/10.3389/fpls.2017.01868/full.

- 179. Wang H, Tang S, Zhi H, Xing L, Zhang H, Tang C, et al. The boron transporter SiBOR1 functions in cell wall integrity, cellular homeostasis, and panicle development in foxtail millet. Crop J. 2022;10:342–53.
- Wang J, Jiang J, Oard JH. Structure, expression and promoter activity of two polyubiquitin genes from rice (*Oryza sativa* L.). Plant Sci. 2000;156:201–11.
- 181. Wang N, Ryan L, Sardesai N, Wu E, Lenderts B, Lowe K, et al. Leaf transformation for efficient random integration and targeted genome modification in maize and sorghum. Nat Plants. 2023;9:255–70.
- Wang S, Gao L-Z. The complete chloroplast genome of an irreplaceable dietary and model crop, foxtail millet (*Setaria italica*). Mitochondrial DNA Part A. 2016;27:4442–3.
- 183. Wang S, Zhang S, Wang W, Xiong X, Meng F, Cui X. Efficient targeted mutagenesis in potato by the CRISPR/Cas9 system. Plant Cell Rep. 2015;34:1473–6.
- 184. Wang X, He Y, Wei H, Wang L. A clock regulatory module is required for salt tolerance and control of heading date in rice. Plant Cell Environ. 2021;44:3283–301.
- 185. Wang Y, Cao Y, Liang X, Zhuang J, Wang X, Qin F, et al. A dirigent family protein confers variation of Casparian strip thickness and salt tolerance in maize. Nat Commun. 2022;13:2222.
- 186. Wang Y, Cheng X, Shan Q, Zhang Y, Liu J, Gao C, et al. Simultaneous editing of three homoeoalleles in hexaploid bread wheat confers heritable resistance to powdery mildew. Nat Biotechnol. 2014;32:947–51.
- 187. Wei T, Jiang L, You X, Ma P, Xi Z, Wang NN. Generation of herbicide-resistant soybean by base editing. Biology. 2023;12:741.
- 188. Wei Z, Abdelrahman M, Gao Y, Ji Z, Mishra R, Sun H, et al. Engineering broad-spectrum resistance to bacterial blight by CRISPR-Cas9-mediated precise homology directed repair in rice. Mol Plant. 2021;14:1215–8.
- 189. Weiss T, Wang C, Kang X, Zhao H, Elena Gamo M, Starker CG, et al. Optimization of multiplexed CRISPR/Cas9 system for highly efficient genome editing in *Setaria viridis*. Plant J. 2020;104:828–38.
- 190. Wu E, Lenderts B, Glassman K, Berezowska-Kaniewska M, Christensen H, Asmus T, et al. Optimized Agrobacteriummediated sorghum transformation protocol and molecular data of transgenic sorghum plants. Vitro Cell Dev Biol—Plant. 2014;50:9–18.
- 191. Wu J, Chen C, Xian G, Liu D, Lin L, Yin S, et al. Engineering herbicide-resistant oilseed rape by CRISPR/Cas9-mediated cytosine base-editing. Plant Biotechnol J. 2020;18:1857.
- 192. Xie P, Tang S, Chen C, Zhang H, Yu F, Li C, et al. Natural variation in glume coverage 1 causes naked grains in sorghum. Nat Commun. 2022;13:1068.
- 193. Yan F, Wang W, Zhang J. CRISPR-Cas12 and Cas13: the lesser known siblings of CRISPR-Cas9. Cell Biol Toxicol. 2019;35:489–92.
- 194. Yan H, Sun M, Zhang Z, Jin Y, Zhang A, Lin C, et al. Pangenomic analysis identifies structural variation associated with heat tolerance in pearl millet. Nat Genet. 2023;55:507–18.
- 195. Ye C-Y, Lin Z, Li G, Wang Y-Y, Qiu J, Fu F, et al. *Echino-chloa* chloroplast genomes: insights into the evolution and taxonomic identification of two weedy species. PLoS ONE. 2014;9:e113657.
- 196. Zaidi SS-A, Mahas A, Vanderschuren H, Mahfouz MM. Engineering crops of the future: CRISPR approaches to develop climate-resilient and disease-resistant plants. Genome Biol. 2020;21:289.
- 197. Zeng Y, Wen J, Huang W. Rational improvement of rice yield and cold tolerance by editing the three genes OsPIN5b, GS3,

🖄 Springer

and OsMYB30 with the CRISPR–Cas9 system. Front Plant Sci. 2020. https://doi.org/10.3389/fpls.2019.01663/full.

- 198. Zetsche B, Gootenberg JS, Abudayyeh OO, Slaymaker IM, Makarova KS, Essletzbichler P, et al. Cpf1 is a single RNAguided endonuclease of a class 2 CRISPR-Cas system. Cell. 2015;163:759–71.
- 199. Zhang A, Liu Y, Wang F, Li T, Chen Z, Kong D, et al. Enhanced rice salinity tolerance via CRISPR/Cas9-targeted mutagenesis of the OsRR22 gene. Mol Breed. 2019;39:47.
- 200. Zhang D, Tang S, Xie P, Yang D, Wu Y, Cheng S, et al. Creation of fragrant sorghum by CRISPR/Cas9. J Integr Plant Biol. 2022;64:961–4.
- 201. Zhang J, Zhang H, Li S, Li J, Yan L, Xia L. Increasing yield potential through manipulating of an *ARE1* ortholog related to nitrogen use efficiency in wheat by CRISPR/Cas9. J Integr Plant Biol. 2021;63:1649–63.
- 202. Zhang J, Zhang X, Chen R, Yang L, Fan K, Liu Y, et al. Generation of transgene-free semidwarf maize plants by gene editing of gibberellin-oxidase20-3 using CRISPR/Cas9. Front Plant Sci. 2020;11:1048.
- 203. Zhang R, Liu J, Chai Z, Chen S, Bai Y, Zong Y, et al. Generation of herbicide tolerance traits and a new selectable marker in wheat using base editing. Nat Plants. 2019;5:480–5.
- 204. Zhang W, Chen S, Zhang J. A Gγ allele makes alkaline tolerance real. J Integr Agric. 2023;22:2917–9.
- 205. Zhang W, Qi X, Zhi H, Ren Y, Zhang L, Gao Y, et al. A straightforward seed production technology system for foxtail millet (*Setaria italica*). J Integr Plant Biol. 2023;65:2023–35.
- Zhang W, Zhi H, Tang S, Zhang H, Sui Y, Jia G, et al. Identification of no pollen 1 provides a candidate gene for heterosis utilization in foxtail millet (*Setaria italica* L.). Crop J. 2021;9:1309–19.
- 207. Zhang Y, Bai Y, Wu G, Zou S, Chen Y, Gao C, et al. Simultaneous modification of three homoeologs of *Ta EDR 1* by genome editing enhances powdery mildew resistance in wheat. Plant J. 2017;91:714–24.
- Zhang Y, He Q, Zhang S, Man X, Sui Y, Jia G, et al. *De novo* creation of popcorn-like fragrant foxtail millet. J Integr Plant Biol. 2023;65:2412–5.
- 209. Zhang Y, Li D, Zhang D, Zhao X, Cao X, Dong L, et al. Analysis of the functions of *Ta GW 2* homoeologs in wheat grain weight and protein content traits. Plant J. 2018;94:857–66.
- 210. Zhang Z, Hua L, Gupta A, Tricoli D, Edwards KJ, Yang B, et al. Development of an *Agrobacterium* -delivered CRISPR / Cas9 system for wheat genome editing. Plant Biotechnol J. 2019;17:1623–35.
- Zhao H, Wolt JD. Risk associated with off-target plant genome editing and methods for its limitation. Emerg Top Life Sci. 2017;1:231–40.
- Zhong Y, Liu C, Qi X, Jiao Y, Wang D, Wang Y, et al. Mutation of ZmDMP enhances haploid induction in maize. Nat Plants. 2019;5:575–80.
- Zhou H, Liu B, Weeks DP, Spalding MH, Yang B. Large chromosomal deletions and heritable small genetic changes induced by CRISPR/Cas9 in rice. Nucleic Acids Res. 2014;42:10903–14.
- 214. Zhou J, Xin X, He Y, Chen H, Li Q, Tang X, et al. Multiplex QTL editing of grain-related genes improves yield in elite rice varieties. Plant Cell Rep. 2019;38:475–85.
- 215. Zhou Y, Xu S, Jiang N, Zhao X, Bai Z, Liu J, et al. Engineering of rice varieties with enhanced resistances to both blast and bacterial blight diseases via CRISPR/Cas9. Plant Biotechnol J. 2022;20:876–85.
- 216. Zhu C, Liu L, Crowell O, Zhao H, Brutnell TP, Jackson D, et al. The CLV3 homolog in Setaria viridis selectively controls inflorescence meristem size. Front Plant Sci. 2021;12:636749.

- 217. Zhu H, Li C, Gao C. Applications of CRISPR-Cas in agriculture and plant biotechnology. Nat Rev Mol Cell Biol. 2020;21:661-77.
- 218. Zong Y, Wang Y, Li C, Zhang R, Chen K, Ran Y, et al. Precise base editing in rice, wheat and maize with a Cas9-cytidine deaminase fusion. Nat Biotechnol. 2017;35:438–40.
- 219. Zou C, Li L, Miki D, Li D, Tang Q, Xiao L, et al. The genome of broomcorn millet. Nat Commun. 2019;10:436.
- Zuo J, Niu Q-W, Frugis G, Chua N-H. The WUSCHEL gene promotes vegetative-to-embryonic transition in Arabidopsis. Plant J. 2002;30:349–59.

Publisher's Note Springer Nature remains neutral with regard to jurisdictional claims in published maps and institutional affiliations.

Springer Nature or its licensor (e.g. a society or other partner) holds exclusive rights to this article under a publishing agreement with the author(s) or other rightsholder(s); author self-archiving of the accepted manuscript version of this article is solely governed by the terms of such publishing agreement and applicable law.

Authors and Affiliations

Vidhi Sapara^{1,2} · Mitesh Khisti¹ · Kalenahalli Yogendra¹ · Palakolanu Sudhakar Reddy¹

- Palakolanu Sudhakar Reddy sudhakarreddy.palakolanu@icrisat.org; palakolanusreddy@gmail.com
- ¹ Cell Molecular Biology and Trait Engineering, Accelerated Crop Improvement, International Crops Research Institute for the Semi-Arid Tropics (ICRISAT), Patancheru, Hyderabad, Telangana 502324, India
- ² Department of Biotechnology, Osmania University, Hyderabad, Telangana 500 007, India