



Yield and yield attributes of hybrid pigeonpea (ICPH 2671) grown for seed purpose as influenced by plant density and irrigation

Mula M.G.\*, Saxena K.B., Rathore A., Kumar R.V.

International Crops Research Institute for the Semi-Arid Tropics (ICRISAT), Patancheru – 502 324, Andhra Pradesh, India

\*E-mail: m.mula@cgiar.org

## Journal of Food Legumes

Year: 2013, Volume: 26, Issue: 3and4 First page: (46) Last page: (50)

URL: http://www.indianjournals.com/ijor.aspx?target=ijor:jfl&volume=26&issue=3and4&article=008

This is author version post print archived in the official Institutional Repository of ICRISAT www.icrisat.org

Yield and yield attributes of hybrid pigeonpea (ICPH 2671) grown for seed purpose as influenced by plant density and irrigation

MG Mula\*, KB Saxena, A Rathore and RV Kumar

International Crops Research Institute for the Semi-Arid Tropics (ICRISAT), Patancheru – 502 324, Andhra Pradesh, India; \*Email: m.mula@cgiar.org

### **ABSTRACT**

The field experiment was conducted during 2009-10 and 2010-11 cropping season in Vertisols at Patancheru, AP, India to evaluate the agronomic viability for large-scale seed production of hybrid pigeonpea (ICPH 2671) from a cytoplasmic male-sterile (CMS) line ICPA 2043. The experimental treatments include two row ratio (4 male sterile:1 male fertile and 3 male-sterile:1

male fertile), two row spacings (150 cm and 75 cm), two intra row spacing's (50 cm and 30 cm), and two irrigation frequencies (14 and 21 days intervals). Results revealed that no significant difference was notices during both years of study on the interactive effects of row ratio + spacing, row ratio + irrigation, spacing + irrigation, and row ratio + spacing + irrigation. Individual plants at wider spacing showed significant positive effect on various agronomic traits but this did not translate into increased seed yield due to plant density. However, there was a significant difference on the effect of row ratio, and spacing. Row ratio of 4:1 produced the highest seed yield (1306 kg/ha) due to more number of rows of male sterile lines than in 3:1. A plant spacing of 75 cm x 30 cm provided the highest seed yield (3255 kg/ha) as compared to the other treatments. The study also revealed that the application of 2 to 3 irrigations during flower initiation till pod development is required to develop a good seed yield.

Keywords: Pigeonpea, Cytoplasmic male-sterility, row ratio, spacing, irrigation, seed production

Pigeonpea [Cajanus cajan (L.) Mills.] is an important grain legume in the semi-arid tropics of Asia and Africa due to its high protein (20-22%) content. India is the largest producer and consumer because pigeonpea plays an important role in food security, balanced diet and alleviation of poverty (Rao et al. 2002). Globally pigeonpea occupies 4.6 m ha area in 21 countries with annual production of 3.4 million tons with a productivity of 893 kg/ha (Mula and Saxena 2010). In India, pigeonpea covers 3.5 m ha area with 2.4 million tons production having a low productivity of 685 kg/ha. The productivity of pigeonpea has remained low and stagnant over the last few decades thus this prompted scientists to breed hybrid pigeonpea.

The first hybrid pigeonpea developed by ICRISAT, ICPH 8, could not make any impact due to the genetic control of male-sterility (GMS) whereby its hybrid seed production became tedious and expensive and was not accepted by commercial hybrid seed producers (Reddy *et al.* 1978; Saxena *et al* 1992). However, hybrid pigeonpea has shown to increase yield of more than 40% as compared to its check variety Asha (Saxena and Nadarajan 2010). In this regard, the cytoplasmic male-sterility (CMS) developed by ICRISAT was utilized for the extensive seed production of hybrids and their female parents (Saxena *et al.* 2005). Saxena *et al.* (2006) indicated that the successful hybrid seed production in pigeonpea depends on the efficacy of

mass pollen transfer from restorer line (R-line) to male-sterile line (A-line) by pollinators, mainly bees.

Moreover, the variation between agro-climatic conditions and irrigation among different locations and within location likewise affects the growth and development of pigeonpea (Ahlawat *et al.* 2005). Agronomic activities are regarded as important factor in increasing crop production such as soil moisture, light intensity, and inter- and intra-row spacing influence pigeonpeas growth and development (Sinha *et al.* 1988). Therefore, this study was initiated to identify the appropriate row ratio, plant spacing and irrigation frequency for optimizing seed yield of ICPH 2671.

### MATERIALS AND METHODS

The experimental material consisted of two parental lines that included female-sterile (ICPA 2043) and its male-fertile restorer line (ICPR 2671) sown in an isolated area of *Vertisols* during 2009-10 (Year 1) and 2010-11 (Year 2) cropping season at Patancheru, Andhra Pradesh, India.

Two row ratio proportion of 4 female-sterile to 1 male-fertile (4:1) and 3 female-sterile to 1 male-fertile (3:1) were used. Within this row ratio, the female-sterile lines have two row spacings (75 cm and 150 cm) and two plant to plant spacings (30 cm and 50 cm). The restorer line was sown at plant-to-plant spacing of 30 cm. The row length of each treatment was eight meters. In 2009 and 2010, a total 997.59 mm and 1206.29 mm annual rainfall was observed respectively. For both cropping seasons, less rainfall in the month of November at 44.2 mm and 17.9 mm correspondingly was experienced during pigeonpeas flower initiation and podding phase. Two irrigation treatments, wherein, three irrigation (every 14 days interval) and two irrigation (every 21 days intervals) at field capacity of 50 mm/irrigation during flower initiation to pod development were applied. Irrigation was not required when the pods are at physiological maturity. The different treatments combinations were laid out in Randomized Complete Block Design (RCBD) with two replications. The recommended fertilizer dose of 100 kg/ha diammonium phosphate (18-46-00) was thoroughly applied and normal cultural practices were followed uniformly to raise a good crop for all the experimental units.

Five plants were selected randomly in each plot and data were recorded on height at 50% flowering (cm), diameter of main stem (cm), weight of dry biomass (kg), number of primary branches, number of secondary branches, pods per plant, seeds per pod, 100 seed weight (g) and seed yield per plant (g/plant). The total seed yield (kg/ha) was computed on plot basis. Analysis of variance using the split plot design was conducted to study the effect of row ratio, spacing, irrigation and their interaction to identify the best treatment combination for the optimum seed production of pigeonpea hybrid ICPH 2671.

#### RESULTS AND DISCUSSION

Row ratio effect: No growth and yield contributing traits were significantly influenced by the row ratio in the first year of the study however, the major effect of row ratio (4:1 and 3:1) was found significant (P<0.05) on the weight of biomass, yield/plant and seed yield/hectare of ICPA 2043 in the second year (Table 1). The biomass in 3:1 is significantly more (0.26 kg/plant) than in 4:1 row ratio (Table 2) which confirms to the findings of Mula *et al.* (2011) where 3:1 row ratio registered the highest biomass weight however, this has not influenced the yield traits of ICPA 2043 due to population density which was more in 4:1. The maximum yield/plant (78.02 g) and yield/hectare (1306 kg) were recorded in the 4:1 row ratio than the 3:1 (Table 4). These results supported the findings of Saxena (2006) and Mula *et al.* (2010a) where 4:1 was acknowledged as the best row ratio of male:female parent lines for producing optimum seed yield of pigeonpea.

**Irrigation effect:** During the two year research, only the branches and yield/plant of ICPA 2043 in year 1 were significantly (P<0.05) affected by irrigation. Irrigation frequency at 14 days intervals during flower initiation till pod development recorded the highest mean number of branches (47) (Table 1) and yield/plant (129.72 g) (Table 4). However, these findings did not influenced the seed yield/hectare of ICPA 2043 for both irrigation frequencies which corresponds to the findings of Reddy *et al.* (1984) and Kumar Rao *et al.* (1992) where no major interactions were observed between the two irrigation levels and plant densities on the total seed yield.

**Spacing effect:** The effect of spacing on the growth and development of ICPA 2043 varies from year to year as reflected in this two year study. Spacing significantly (*P*<0.05) influenced the stem diameter, biomass weight, branches, pods/plant, yield/plant, and total seed yield/hectare of ICPA 2043 in year one (Table 1). In year two, height at 50% flowering, pods/plant, seeds/pod, weight of 100 seeds, and yield/plant were significantly affected by plant spacing. In 2009-10 cropping season, the research revealed that planting distance 150 cm x 50 cm gave the highest mean diameter of stem at 2.49 cm, weight of biomass at 1 kg/plant (Table 2), pods/plant at 752 (Table 2), yield/plant at 149.07 g and yield/ha of 1432.1 kg (Table 4) while planting distance 75 cm x 30 cm produced the highest number of branches at 47/plant (Table 2). The yield obtain in wider spacing was attributed to the yield traits (number of pods/plant and yield/plant) which is in conformity to the findings of Venkataratnam *et al.* (1984).

In 2010-11 cropping season, planting distance 150 cm x 50 cm generated the highest mean height of 228 cm at 50% flowering, weight of dry biomass of 0.25 kg/plant (Table 2), 359 pods/plant, 3.32 seeds/pod, 14.55 g of 100 seed weight (Table 2), and yield/plant of 98.61 g (Table 2). However, the present study revealed that wider spacing has not influenced the increased in seed yield of ICPA 2043 which confirms to the findings of Sinha *et al.* 1988 and Kumar *et al.* 2001.

**Interaction effect of row ratio and spacing**: There were no significant (*P*<0.05) interactive effect of row ratio and spacing in the two year study of ICPA 2043 except for yield/plant in 2010-11 cropping season (Table 1). Row ratio 4:1 with plant spacing of 150 cm x 50 cm produced the highest mean yield/plant at 118.9 g (Table 2), but this factor did not influenced the total seed yield/ha of ICPA 2043 where widely spaced pigeonpea will result in a gradual decline in yield of pigeonpea (Wilsie 1935, and Abrams and Julia 1973).

Interaction effect of row ratio with irrigation: The data in Table 1 revealed that there were no major significant (P<0.05) difference observed for the agronomic and yield and yield traits of ICPA 2043 in the two year study except for number of branches (Year 2) and number of seeds/pod (Year 1). Row ratio 3:1 with irrigation frequency of 21 days interval during flower initiation till pod development provided the highest mean number of 34 branches/plant (Table 2)

while in Year 1, the highest number of 4.25 seeds/pod (Table 2) were observed in the 4:1 row ratio with 21 days irrigation interval which was clearly plotted in Graph 1. This result are in accordance with the findings of Lawn and Troedson (1990) and Kumar Rao *et al.* (1992) where no major interactions were seen between the irrigations and spatial arrangements on the various agronomic and yield traits of pigeonpea.

Interaction effect of spacing with irrigation: The agronomic yield and yield traits of ICPA 2043 were not significantly (P<0.05) influenced by the interactive effects of spacing and irrigation during 2009-10 cropping season (Table 1). However, in 2010-11 cropping season, the interactive effect of spacing and irrigation were found significantly different for diameter of main stem (cm) and yield/plant (g) (Table 1). Results showed that in 2010-11 trial, spacing of 150 cm x 50 cm with irrigation frequency at 21 days interval provided the highest diameter of stem (2.66 cm) (Graph 2 and Table 2) and yield/plant of 111.60 g (Graph 3 and Table 2) however, the vegetative and yield characters did not gain any advantage to the total seed yield as compared with closer spacing, the results are in conformity with Sekhon *et al.* (1996).

Interaction effect of row ratio, plant spacing and irrigation: The interactive effect of row ratio, spacing and irrigation was non-significant (P<0.05) for all the growth and yield characters of ICPA 2043 in both years (Table 1) which agree with the findings of Mula *et al.* (2010b and 2011a) and Reddy *et al.* (1984) that for any growth and agronomic characters studied there was no interaction between irrigation levels and plant density.

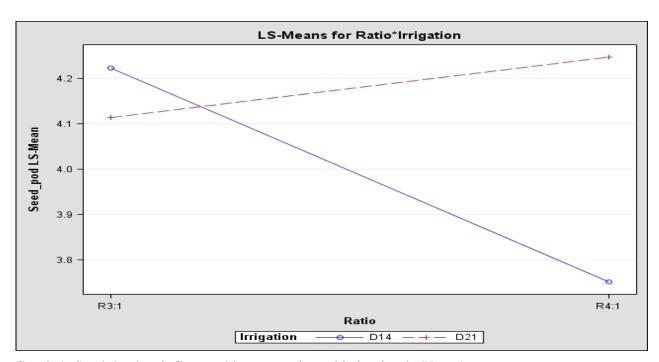
The research revealed that agronomic and yield traits of ICPA 2043 were more likely influenced only by the direct effect of row ratio, and spacing rather than the other effects and interactive effect of the three factors (row ratio + spacing + irrigation). Row ratio 4:1 produced the highest seed yield (1306.29 kg/ha) due to more number of rows of female lines than in 3:1. Moreover, spacing of 75 cm x 30 cm accorded the highest seed yield (3254.9 kg/ha) as compared to the other treatments. Because of wider spacing, individual plant attributes showed significant advantage on the growth and yield traits over closer spacing, although, this advantage have not influenced the increase in total seed yield of ICPA 2043 due to lesser plant population. Furthermore, the application of irrigation whether at 21 days interval (2 times) or at 14 days interval (3 times) during flower initiation till pod development is crucial for seed growth. It is

further concluded that any of the row ratios, spacing's and irrigation frequency combinations can be adopted to produce ample amount of hybrid seeds.

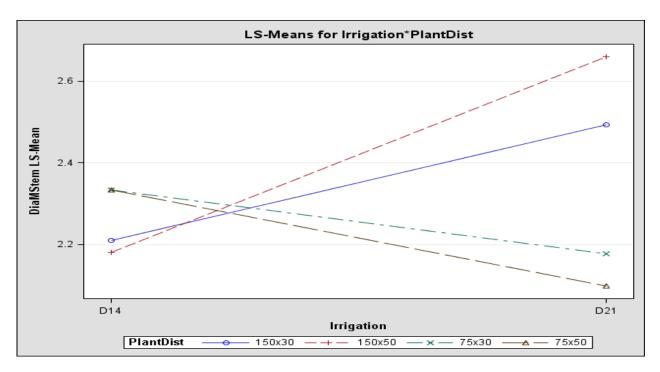
# **REFERENCES**

- Abrams R and Julia FJ. 1973. Effect of planting time, plant population, and row spacing on yield and other characteristics of pigeonpeas, *Cajanus cajan* (L.) Millsp. University of Puerto Rico. Journal for Agriculture **57**(4): 275-285.
- Ahlawat IPS and Rana DS. 2005. Concept of efficient water use in pulses. *In*: Pulses. Singh G, Sekhon HS and Kolar JS (eds.). Agrotech Publishing Academy, Udaipur, India. p. 320.
- Kumar Rao JVDK, Johansen C, Chauhan YS, Jain KC and Talwar HS. 2001. An analysis of yield variation among long-duration pigeonpea genotypes in relation to season, irrigation and plant population. Journal of Agricultural Science **136**:291-299.
- Kumar Rao JVDK, Johansen C, Chauhan YS, Jain KC and Talwar HS. 1992. Response of long-duration pigeonpea genotype to irrigation and spacing in central India. International Pigeonpea Newsletter **16**:14-16.
- Lawn RJ and Troedson RJ. 1990. Pigeonpea: Physiology of yield formation. Pages 181-197. In: The Pigeonpea. Nene YL, Hall SD and Sheila VK (eds). CAB International. International Crops Research Institute for the Semi-Arid Tropics, Patancheru 502 324, AP, India.
- Mula MG and Saxena KB. 2010. Lifting the level of awareness on pigeonpea a global perspective. Patancheru 502 324, Andhra Pradesh, India: International Crops Research Institute for the Semi-Arid Tropics. 540 pp.
- Mula MG, Saxena KB, Kumar RV, Mula RP and Rathore A. 2010a. Effect of spacing and irrigation on seed production of a CMS-based pigeonpea hybrid. Green Farming 1:331-335.
- Mula MG, Saxena KB, Rathore A and Kumar RV. 2010b. Response to spacing and irrigation in a medium-duration CMS-line of pigeonpea. Journal of Food Legumes 23(3&4):186-190.
- Mula MG, Saxena KB, Rathore A and Kumar RV. 2011. Influence of spacing and irrigation on seed production of medium-duration pigeonpea hybrid. Green Farming 2(1):24-26.
- Mula MG, Saxena KB, Kumar RV and Rathore A. 2011a. Influence of spacing and irrigation on the seed yield of a CMS line 'ICPA 2043' of hybrid pigeonpea. Journal of Food Legumes 24(3):202-206.

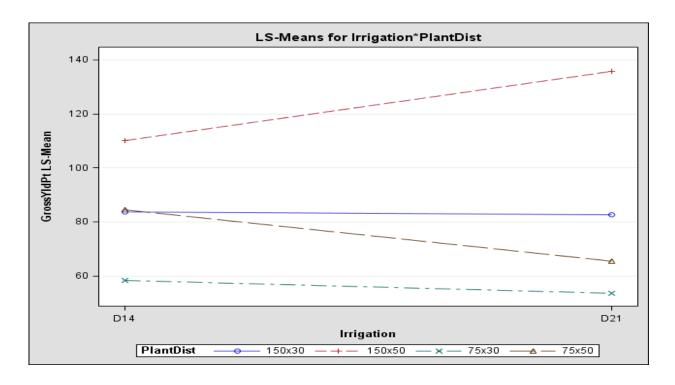
- Rao SC, Coleman SW and Mayeux HS, 2002. Forage production and nutritive value of selected pigeonpea ecotypes in the Southern Great Plains. Crop Science **42**:1259-1263.
- Reddy BVS, Green JM and Bisen SS. 1978. Genetic male-sterility in pigeonpea. *Crop Science* **18**:362-364.
- Reddy GRS, Ramaseshaiah K, Jain TC and Rao YY. 1984. Irrigation and plant density requirements for optimum yields of red gram. Madras Agricultural Journal 71: 281-284.
- Saxena KB and Nadarajan N. 2010. Prospects of pigeonpea hybrids in Indian Agriculture. Electronic Journal of Plant Breeding **1**(4): 1107-1117.
- Saxena KB. 2006. Hybrid Pigeonpea Seed Production Manual. Info. Bull. No.74. ICRISAT, Patancheru 502 324, A.P., India.
- Saxena KB, Kumar RV, Srivastava N and Bao S. 2005. A cytoplasmic-nuclear male-sterility system derived from a cross between Cajanus cajanifolius and Cajanus cajan. Euphytica **145** (3): 289-294.
- Saxena KB, Chauhan YS, Johansen C, and Singh L. 1992. Recent developments in hybrid pigeonpea research. Proc. Workshop on New Frontiers in Pulses Research and Development. November 10-12, 1989. Kanpur, India. 58-59.
- Sekhon HS, Singh G, Sidhu PS and Sarlach RS. 1996. Effect of varying plant densities on the growth and yield of new pigeonpea hybrid and other genotypes. Crop Improvement 23:93-98.
- Sinha AC, Mandal BB and Jana PK. 1988. Physiology analysis of yield variation in irrigated pigeonpea in relation to time of sowing, row spacing and weed control measures. Indian Agriculturist **32**: 177-185.
- Venkataratnam N, Rao IM and Sheldrake AR. 1984. Effects of plant population on post-rainy season pigeonpea yields. International Pigeonpea Newsletter **3**:20-22.
- Wilsie CP. 1935. Seed production studies with legumes in Hawaii. Journal of American Society on Agronomy 27:784-790.



Graph 1. Seeds/pod as influenced by row ratio and irrigation in Year 1.



Graph 2. Diameter of Stem as influenced by spacing and irrigation in Year 2.



Graph 3. Yield/plant as influenced by spacing and irrigation in Year 2.

Table 1. Effect and interactive effect of row ratio, spacing and irrigation on the agronomic and yield traits of ICPH 2671 at 5% level of significance.

	Agronomic traits						Yield traits											
Treatment effect	Height at 50% flowering (cm)		Stem diameter (cm)		Biomass (kg)		Branches (no.)		Pods/plant (no.)		Seed/pod (no.)		Weight of 100 seeds		Plant  (g)		eld Hectare	
																	(kg)	
	Y1	Y2	Y1	Y2	Y1	Y2	Y1	Y2	Y1	Y2	Y1	Y2	Y1	Y2	Y1	Y2	Y1	Y2
Effect of Row ratio	0.63	0.31	0.11	0.06	0.63	0.02	0.21	0.41	0.54	0.20	0.45	0.07	0.06	0.26	0.57	0.03	0.63	0.05
Effect of irrigation	0.61	0.44	0.51	0.71	0.64	0.37	0.03	0.06	0.74	0.90	0.07	0.79	0.25	0.29	0.03	0.61	0.29	0.97
Effect of spacing	0.28	0.01	0.0002	0.19	0.0006	0.08	0.01	0.11	0.005	0.01	0.33	0.0006	0.87	0.02	0.002	<.0001	<.0001	0.10
Interactive effect of row ratio with spacing	0.47	0.52	0.24	0.48	0.29	0.51	0.32	0.40	0.96	0.17	0.50	0.60	0.60	0.75	0.58	0.005	0.75	0.63
Interactive effect of row ratio with irrigation	0.67	0. P	l lanting	g dista	nce ef	ect fo	or yiel	d/plar	nt (g)	in the	2009	9-10 tr	ial.			0.72	0.96	0.66
Interactive effect of spacing with irrigation	0.45	0.13	0.052	0.01	0.19	0.83	0.12	0.56	0.60	0.68	0.53	0.70	0.92	0.52	0.30	0.005	0.32	0.39
Interactive effect of row ratio, spacing and irrigation	0.80	0.95	0.78	0.54	0.18	0.98	0.48	0.41	0.51	0.97	0.86	0.26	0.92	0.29	0.37	0.51	0.42	0.61

Table 2. Mean attributes of ICPA 2043 as influenced by the direct and interactive effects of row ratio, spacing and irrigation.

Traits		Year 1		Year 2			
	Factor	Treatment	Mean	Factor	Treatment	Mean	
Height at 50 %					150 x 50	228	
Flowering (cm)				Effect of	150 x 30	226.13	
				spacing	75 x 50	223.10	
					75 X 30	216.26	
Stem Diameter		150 x 50	2.49		150 x 50 + every 21 days	2.66	
(cm)	Effect of	150 x 30	2.26		150 x 30 + every 21 days	2.49	
	spacing	75 x 50	2.19	Interactive	75 x 50 + every 14 days	2.33	
		75 X 30	2.00	effect of	75 x 30 + every 14 days	2.33	
				spacing and	150 x 30 + every 14 days	2.21	
				irrigation	150 x 50 + every 14 days	2.18	
					75 x 30 + every 21 days	2.18	
					75 x 50 + every 21 days	2.10	
Biomass (kg)		150 x 50	1.00	Effect of	3:1	0.26	
	Effect of	150 x 30	0.88	row ratio	4:1	0.20	
	spacing	75 x 50	0.66		150 x 50	0.25	
		75 X 30	0.60	Effect of	150 x 30	0.24	
				spacing	75 x 50	0.23	
					75 X 30	0.21	
Branches (no.)	Effect of	Every 21 days	42	Interactive	3:1 + every 21 days	34	
	irrigation	Every 14 days	47	effect of	4:1 + every 14 days	30	
		150 x 50	42	row ratio &	4:1 + every 21 days	29	

	Effect of	150 x 30	43	irrigation	3:1 + every 14 days	27
	spacing	75 x 50	46			
		75 X 30	47	]		
Pods/plant (no.)		150 x 50	752		150 x 50	359
	Effect of	150 x 30	650	Effect of	150 x 30	291
	spacing	75 x 50	492	spacing	75 x 50	251
		75 X 30	457	1	75 X 30	190
Seeds/pod (no.)	Interactive	4:1 + every 21 days	4.25		150 x 50	3.32
	effect of	3:1 + every 14 days	4.22	Effect of	150 x 30	3.25
	row ratio &	3:1 + every 21 days	4.11	spacing	75 x 50	2.83
	irrigation	4:1 + every 14 days	3.75	] [	75 X 30	2.75
Weight of 100					150 x 50	14.55
seeds (g)				Effect of	150 x 30	14.55
				spacing	75 x 50	13.89
					75 X 30	14.08

Note: Mean data provided are only those with significant difference (P < 0.05) revealed in Table 1.

Table 2. Continuation....

Traits		Year 1		Year 2			
	Factor	Treatment	Mean	Factor	Treatment	Mean	
Yield/plant (g)	Irrigation	Every 21 days	117.91	Effect of	4:1	78.02	
	effect	Every 14 days	129.72	row ratio	3:1	56.31	
		150 x 50	149.07		150 x 50	98.61	
	Effect of	150 x 30	140.67	Effect of spacing	150 x 30	68.72	
	spacing	75 x 50	101.43		75 x 50	59.23	
		75 X 30	104.09	1	75 X 30	42.09	
					4:1 + 150 x 50	118.9	
					4:1 + 150 x 30	84.20	
				Interactive	$3:1 + 150 \times 50$	78.40	
				effect of	4:1 + 75 x 50	64.90	
				row ratio &	$3:1 + 75 \times 50$	53.50	
				spacing	$3:1 + 150 \times 50$	53.20	
					4:1 + 75 x 30	44.00	
					$3:1 + 75 \times 30$	40.10	
					150 x 50 + every 21 days	111.60	
					150 x 50 + every 14 days	85.70	
				Interactive	150 x 30 + every 14 days	69.00	
				effect of	150 x 30 + every 21 days	68.50	
				spacing &	75 x 50 + every 14 days	66.50	
				irrigation	75 x 50 + every 21 days	51.90	
					75 x 30 + every 21 days	43.20	
					75 x 30 + every 14 days	40.90	
Yield/ha (kg)	Effect of	150 x 50	1432.10	Effect of	4:1	1306.29	

spacing	150 x 30	2278.90	row ratio	3:1	934.33
	75 x 50	1903.30			
	75 X 30	3254.90			

Note: Mean data provided are only those with significant difference (P < 0.05) revealed in Table 1.